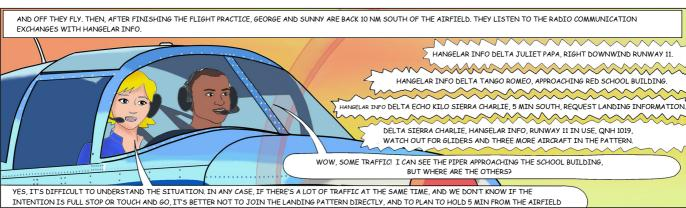


Sunny Swift

"Picture the airfield traffic"

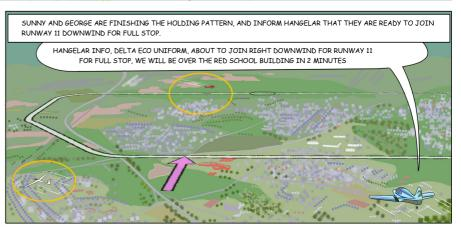


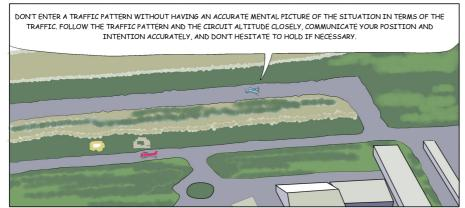
WHEN FLYING BACK FROM THE TRAINING AREA, PLAN ENOUGH TIME
TO UNDERSTAND THE TRAFFIC SITUATION AT THE AIRFIELD.
LISTEN IN ON THE FREQUENCY AT THE EARLIEST CONVENIENCE



WHY NOT USE THE CONSPICUITY DEVICE IN THE AIRCRAFT,
TO HELP IDENTIFY THE OTHER TRAFFIC?

YES, THIS CAN HELP, BUT ONLY TO BUILD A PICTURE BEFORE
APPROACHING THE AIRFIELD. CLOSE TO THE AIRFIELD AND
JOINING THE PATTERN, WATCH OUTSIDE. SEE AND AVOID
PREVAILS. KEEP CHECKING YOUR BLIND SPOTS.





You can find a link to:

-Lookout for other aircraft

in the downloads section of this issue

Please send your comments and ideas to generalaviation@easa.europa.eu

Join the GA Community!
www.easa.europa.eu/community/ga