CEO Prague Airport

Annual Safety Conference 2022

EASA Airport Safety & Environmental Sustainability through Innovation





Your safety is our mission



European Airport Perspective

Prague Airport Safety Management System

Jiri Pos CEO

Service Argue







Prague Airport Introduction



EASA 'Aerodromes' Regulation Implementation at PRG



Prague Airport Safety Management System

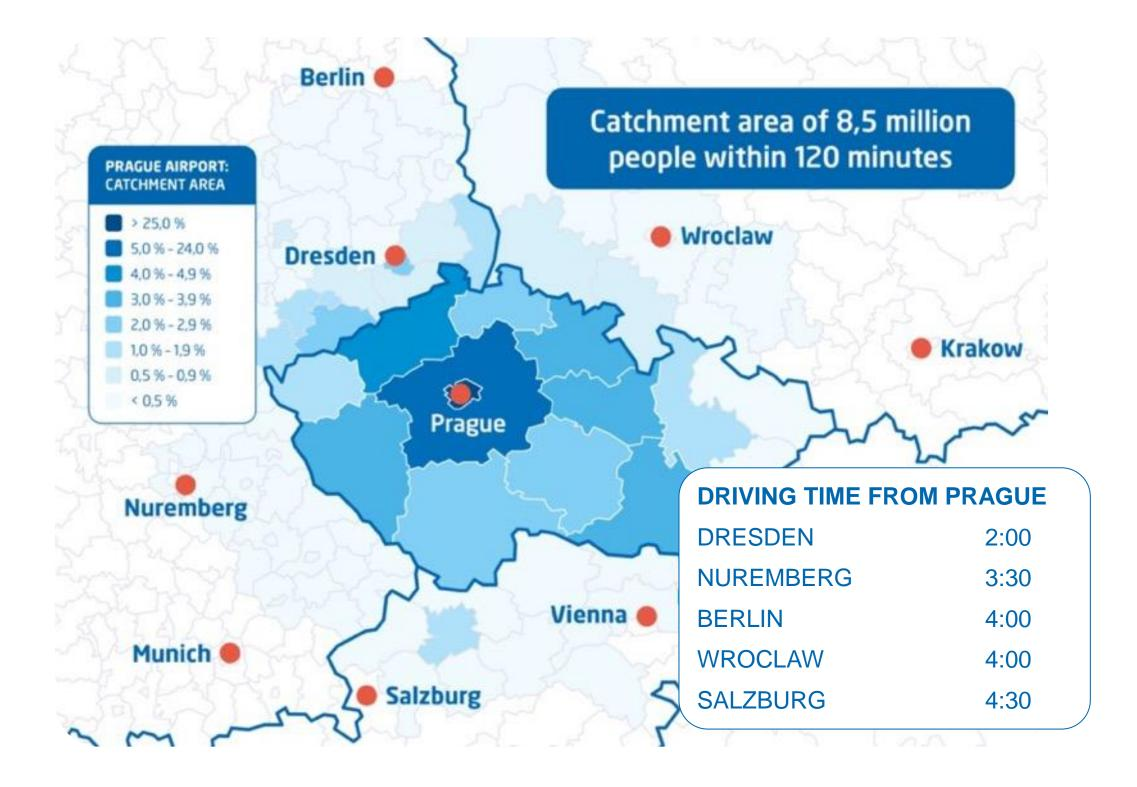






PRAGUE AIRPORT INTRODUCTION

- Excellent location in the centre of Europe
- Strong potential of Prague and the Czech Republic (over 9 mil tourists to Prague according to Euromonitor)
- 17.8 mil passengers in 2019







- 4 terminals (T1 & T2 for commercial passenger flights)
- Fly via Prague product for self-connecting passengers
- Annual CARGO capacity potential of 200 000 t







PRAGUE AIRPORT DESTINATIONS



	5		6			
05	SLO STOCK	HOLM	SINKI			
GC	OTHENBURG					
		RIG	GA			
LUND	ant c					
C C	OPENHAGEN	DANSK	VILNIUS	• 150 DE	STINATIC	DN
		DANSK)F 2019)	
HAM	IBURG					
DRF		WARSAW			RRIERS (6	00
NE	PRAGUE			• 10.7 M	IO PAX	
NKFU	rt 🔘	KRAKOW		EXPEC	TED (60%	6)
,		KOSICE				
	VIENNA	BUDAPEST	IASI			
СН				SINAU		
ILAN	VENICE					
V	ZADAR	BELGRADE	BUCHAREST	3		к
PISA	BOLOGNA SPLIT	Deconvide	VAF	RNA		N
1 -	PESCARA	TIVAT	SOFIA			
	ROME	DI TIRANA	2-5-	STANBUL		
LBIA	NAPLES BA	IN	SALONIKI	STANDOL		
		CORFU			TEL AVIV	1
LIARI	LAMEZIA TERME	PREVEZ/ KEFALONIA			HURGHA MARSA A	
	PALERMO	ZAKINTHOS	ATHENS SAMOS	5	¥	
			KOS		~	K
	MALTA		CHANIA	HODES KARPATHOS		M
GO			HERAKLION		LARNACA	SA

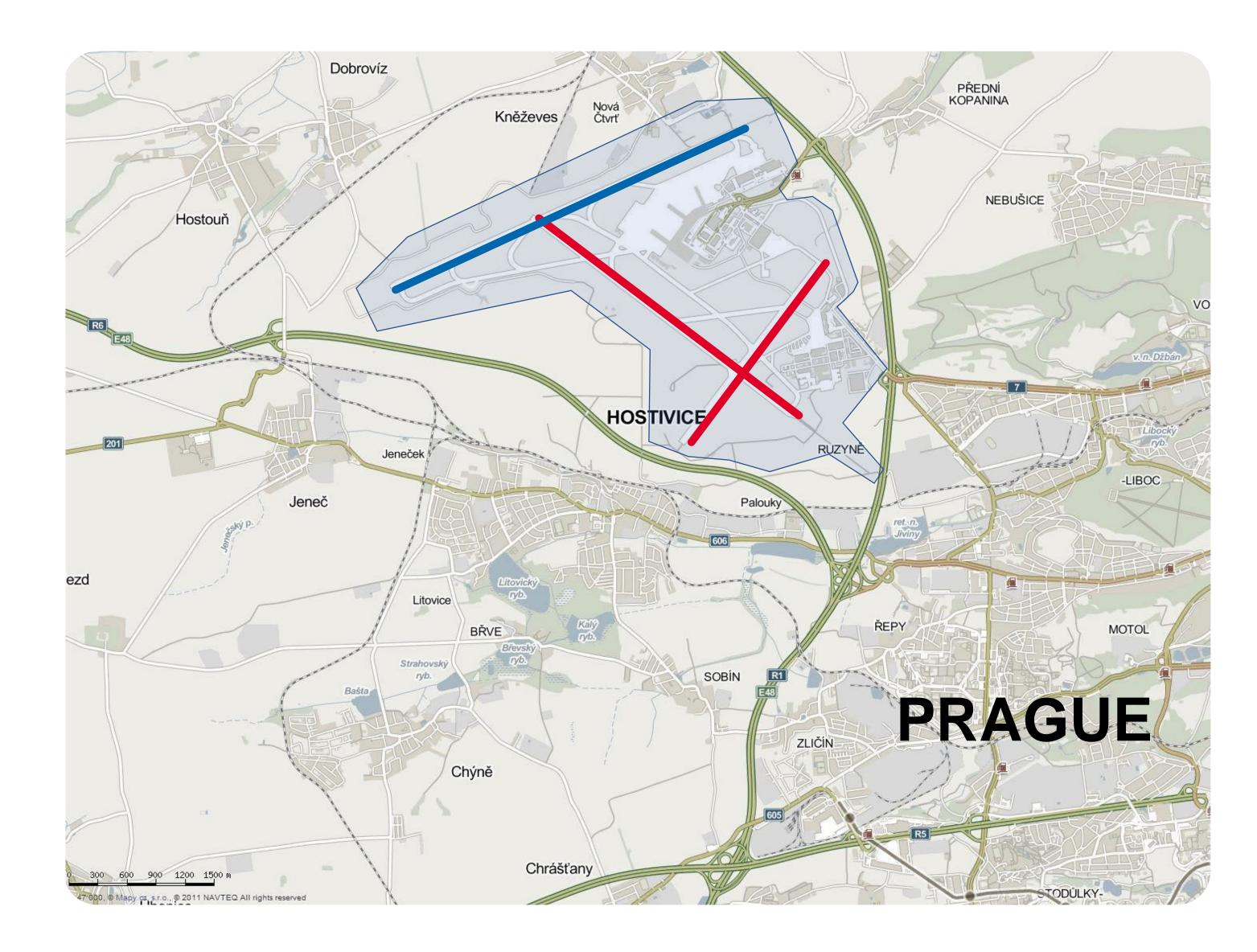








PRAGUE AIRPORT PRG / LKPR





- 11 km distance from the downtown
- 17,8 million PAX in 2019
- 155k MVTS in 2019
- 46 MVT/hour of declared capacity
- RWY 06/24: 3,715 x 45 m
- RWY 12/30: 3,250 x 45 m
- RWY 24 CAT III B
- 4 PAX TERMINALS
- 2 cargo terminals
- 5 APRONs
- 90 aircraft parking stands
- A380 compatible





PRAGUE AIRPORT MASTER PLAN











EASA IMPLEMENTATION AT PRG



- Reaching higher standardization of PRG airport in 2017
- Evolution from ICAO Annex 14
 / national regulation to EASA
 (Regulation (EU) No 139/2014)
 - Involvement in consultation
 - Flexibility
 - Sharing best practices
 - Reinforcement of responsibilities









EASA IMPLEMENTATION AT PRG

CERTIFICATION CHALLENGES



• Infrastructure

- Identified 17 deviations to CSs (DAAD)
- Broken up to 93 items to be improved
- 73 (78%) finished and compliant
- 21 (22%) in progress



Procedures

- Change management
- **Compliance monitoring**
- Training







EASA IMPLEMENTATION AT PRG



- Permanent and proactive Communication at all levels:
 - AOs
 - CAAs
 - EASA
 - Other stakeholders involved



• **On:**

- Common understanding
- Effective implementation
- Sharing best practices
- Balanced approach









SAFETY MANAGEMENT SYSTEM PRG



- Established 2007
- **Based on ICAO Annex 19 and ICAO Safety Management Manual**
- All 4 pillars implemented and compliant:
 - Safety policy and objectives
 - Safety Risk Management
 - Safety Assurance
 - Safety Promotion
- Additional activities
 - Data driven SMS
 - Safety benchmarking with cooperating airports
 - Sharing best practices through ACI Europe and ACI World
 - Safety II





MAKING AIRPORT SAFE TOGETHER



SAFETY TEAMS





CZECH AIRLINES HANDLING





RYANAIR



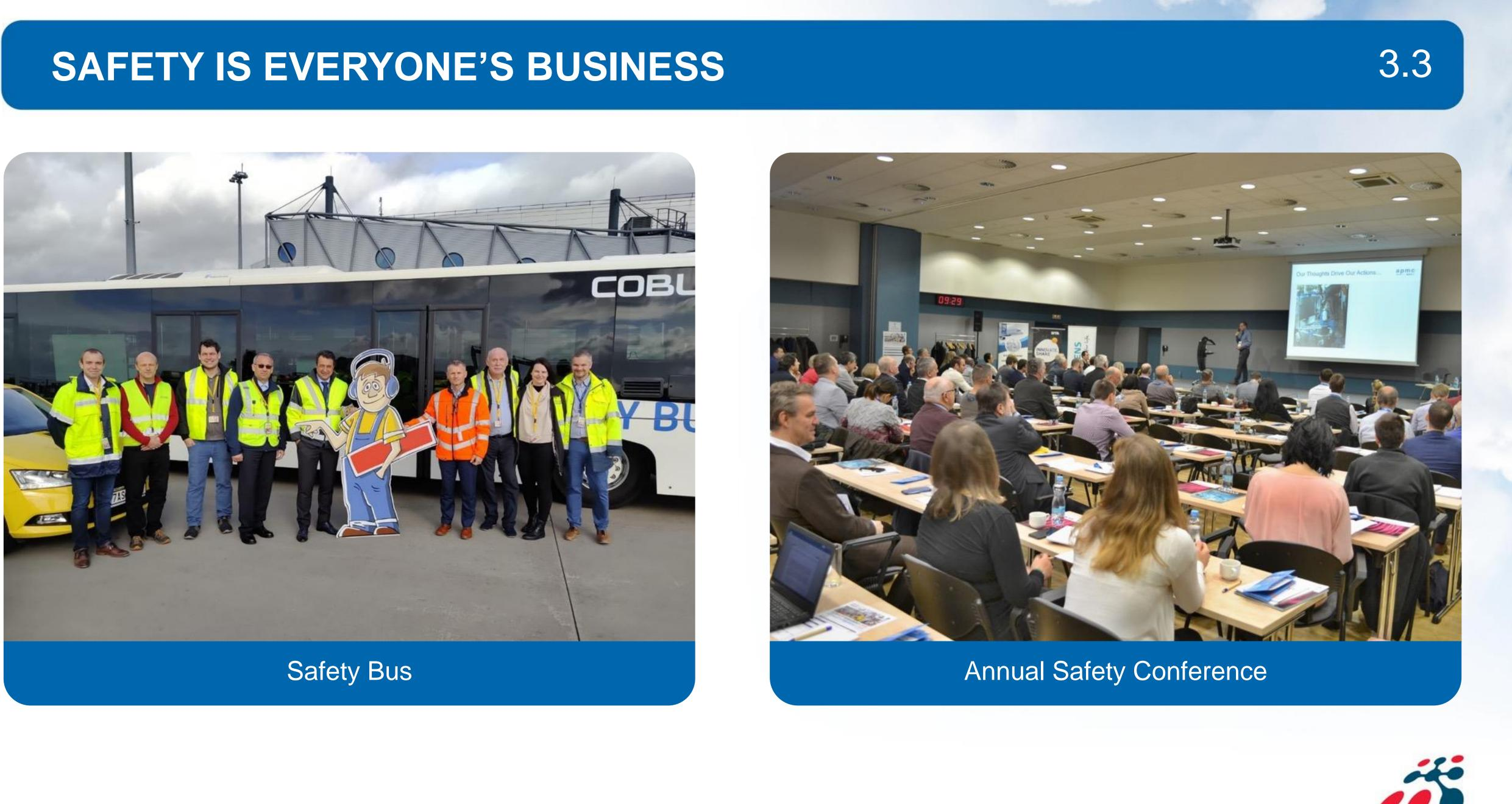






Runway FOD walk





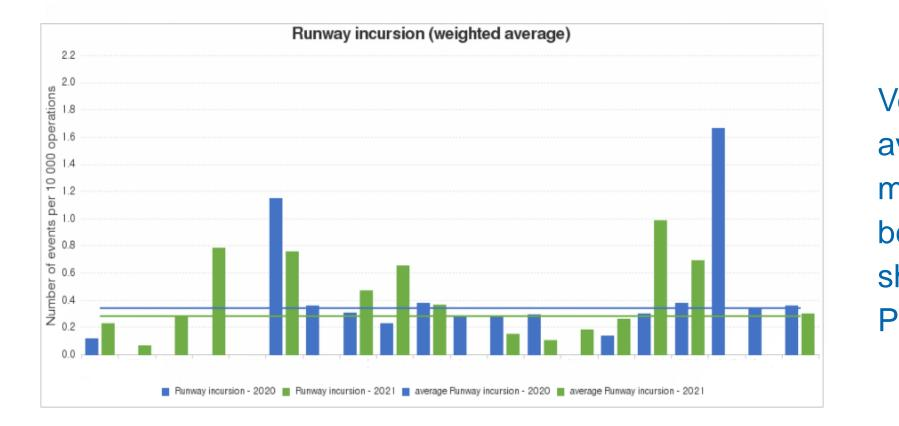


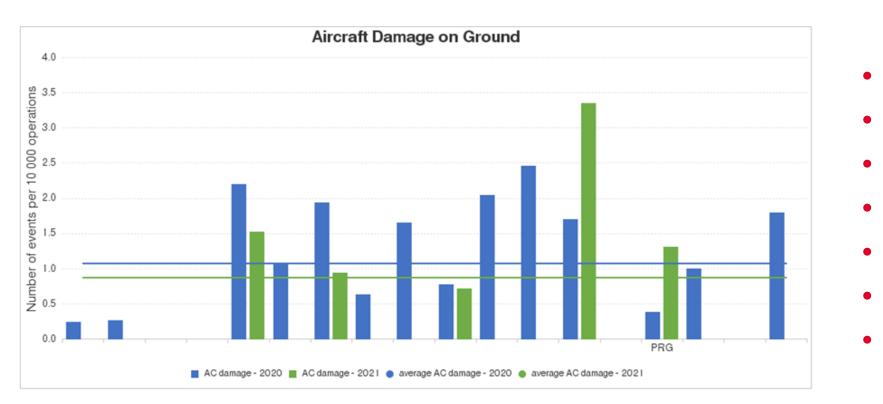


DATA DRIVEN SAFETY



SAFETY BENCHMARKING GROUP





3.4

Voluntary group promoting aviation safety at 18 EU member airports through benchmarking and openly sharing harmonized Safety Performance Indicators.

Aircraft fuel spills
Damage to aircraft
Wildlife strikes
FOD on runway
Near misses
Runway incursions

• Runway excursions



Supported by EASA



Voluntary partnership for the sharing and analysis of Safety data.

Outputs: blind benchmarking, studies, vulnerability discovery.

Prague Airport applied in 2022.

All EU Aviation stakeholders are encouraged to join.







KEY SAFETY PERFORMANCE INDICATORS FIXED





RWY Incursion Total 5 in 2022 (4x in 2021) Vehicle+fuel tank crossed RWY 12/30. Business A/C overrun the holding point by 8 m. A/C crossed the lit stop bar.



RWY Excursion Total 0 in 2022 (0x in 2021) No occurences. Terrain modelling of the strip 06/24 + treatment of buried surfaces finished.



APRON SAFETY



Aircaft damages Total 2 in 2022 (5x in 2021)

One minor damage of B777 door control cover during the loading process. Investigation in progress.



Pavement damages Tutal 57 in 2022 (14x in 2021) Target performance achieved. Continuous monitoring.



Wildlife Total 48 in 2022 (24x in 2021) Target performance achieved. Continuous monitoring.



For the period from January to November in 2021 and 2022

6 most important Lagging SPIs out of total 35 are monitored by the Safety review Board. Indicators influenced by nonstandard operations and traffic levels.



Near Miss A/C x GSE Tutal 2 in 2022 (1x in 2021) Target performance achieved. Continuous monitoring.





SAFR = Safery recommendation





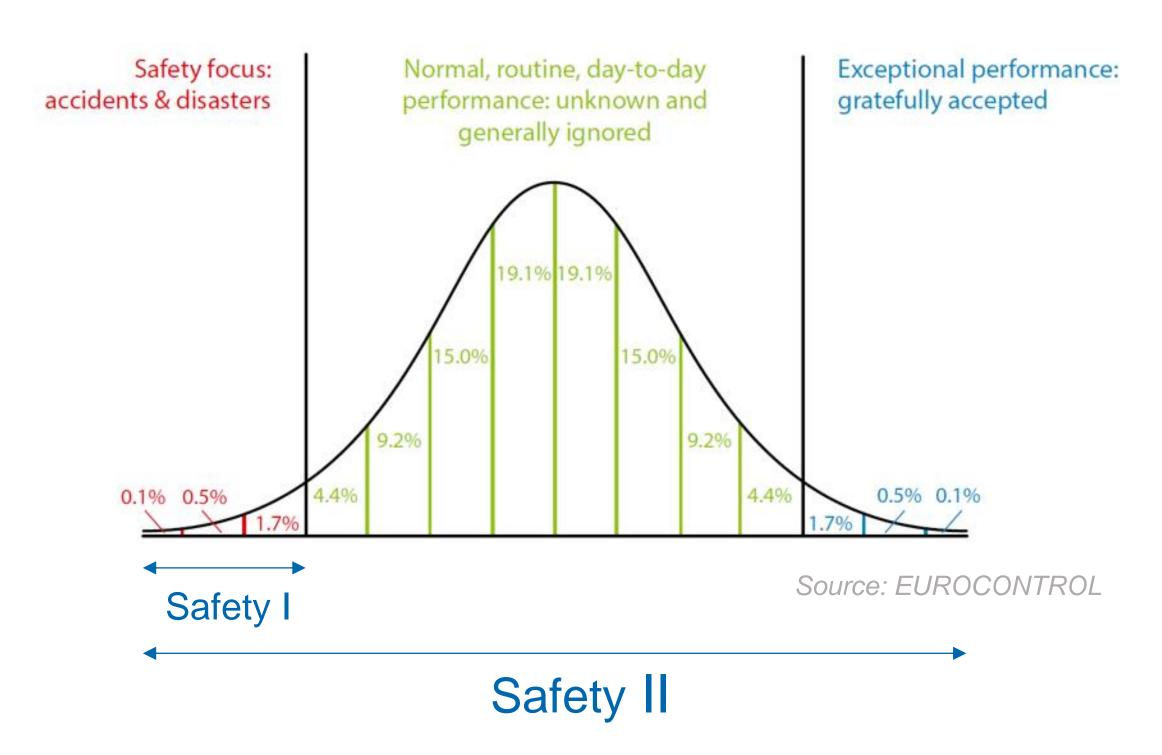
22 35

WAY FORWARD: SAFETY II

Safety is usually defined as a state where as few things as possible go wrong. Humans are viewed predominantly as a liability or hazard." (Safety - I).

Safety-II aims at 'as many things as possible go right' and relates to the system's ability to succeed under varying conditions.

Humans are consequently seen as a resource. The system must be designed to allow humans to be flexible and resilient and to handle unexpected events.





"By combining both ways of thinking, we move SMS of PRG toward Safety II and make the airport Safety more resilient."











LET'S MAKE THE AIRPORT SAFE TOGETHER

Just well-set, communicated, understood and properly implemented procedures may contribute to high and uniform level of safety.

and the second second second in the second second

