

EASA Drones team 07 May 2021

Your safety is our mission.

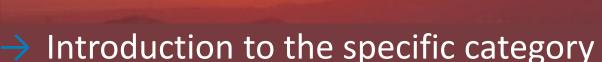


Do you want to learn more about the new design verification process for authorising #drone operations?









- Design verification of drones operated in the specific category
- Questions and answers



Put your questions using Slido

Follow the instructions shown below (type the code #E618). To put more questions to the drones team, email: drones@easa.europa.eu

→ SLI DO instructions






Established 2002

17 years in operation



aviation experts & administrators





 $32^{EASA \text{ member states}}_{=28+4}$

EU + Switzerland, Norway Iceland, Liechtenstein





European Union Aviation Safety Agency





European drone regulation applicable to all EASA MS ¹ since 31 December 2020

¹EASA MS= EU States + Switzerland, Norway, Iceland, Lichtenstein



Registration of UAS operators when using all drones

except:



mass< 250gr and no camera



Toy with mass< 250gr even with a camera



Registration of drone only when a certificate of airworthiness is mandated

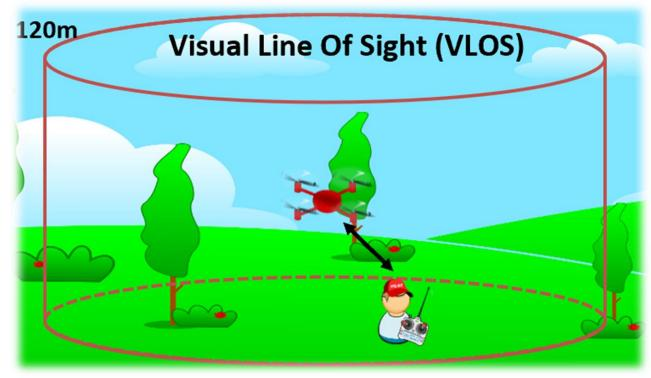




Introduction to the specific category

Your safety is our mission.

Open category



- ➤ A1 fly over people
- A2 fly close to people
- A3 fly far from people

Privately built with MTOM<250g





Privately built with MTOM<25kg





Specific category

UAS operation exceeding the limitations defined in the 'open' category.

Examples:

- Beyond Visual Line of Sight (BVLOS)
- using a drone with a weight > 25 kg
- higher than 120m
- with the purpose of dropping material

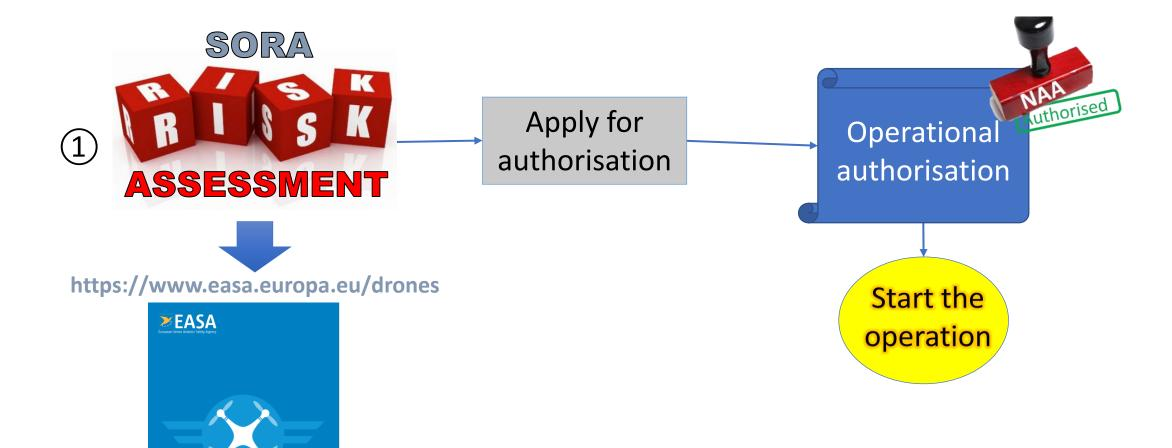
Traditional vs holistic approach





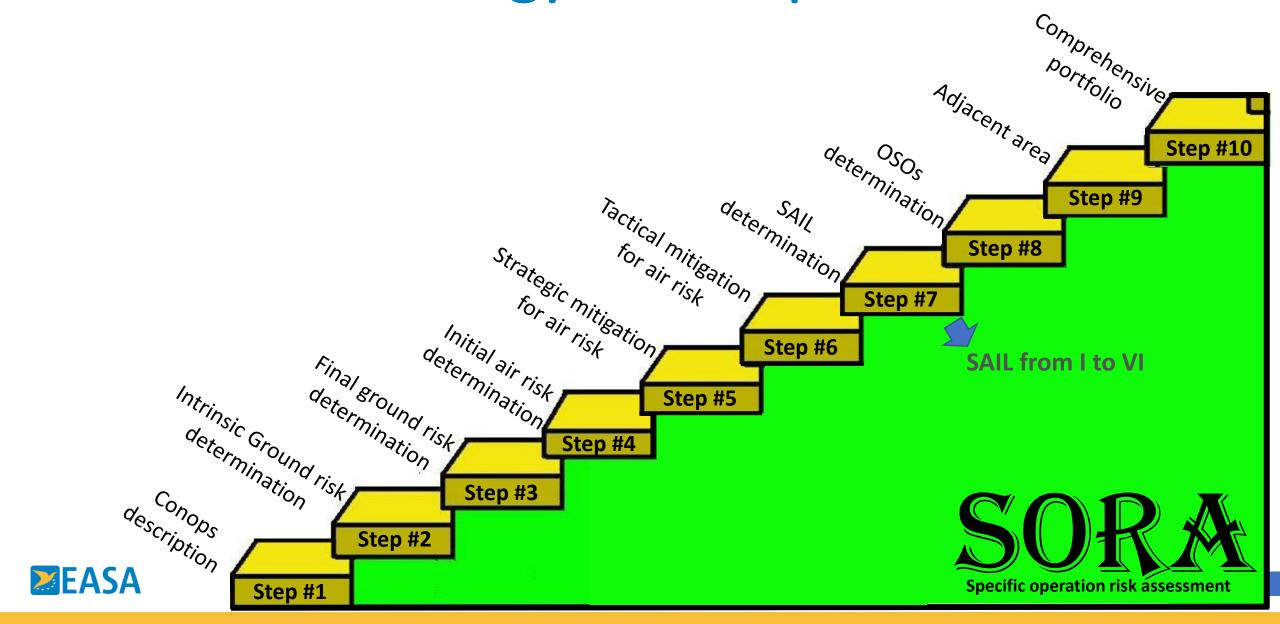


The 'specific' category





SORA methodology- 10 Steps



Verification of the design of the UAS

SORA (Specific Operation Risk Assessment) ConOps description Overflown area Airspace Operational conditions UA characteristics dimension

Low risk

(SAIL I and II)

- <u>CE class</u> mark for STS
- NAA may accept <u>declaration</u> of compliance <u>or</u> require operators to use UAS with <u>design verification report</u> issued by EASA (limited to containment or mitigation)
- Manufacturer may apply to EASA for a <u>design verification report</u> (limited to containment or mitigation)

Medium risk

(SAIL III and IV)

- NAA may require operators to use UAS with <u>design verification</u> report issued by EASA
- Manufacturer may apply to EASA for a <u>design verification report</u> or a <u>(R)TC</u>, issued according to Part 21

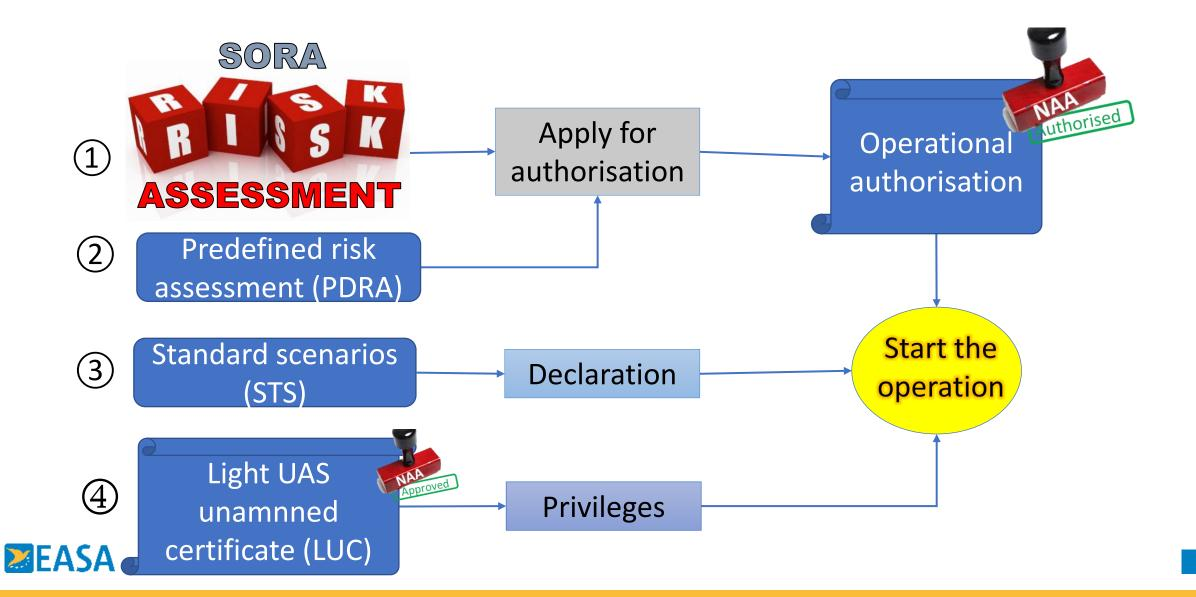
High risk

(SAIL V and VI)

Mandatory (R)TC issued by EASA according to Part 21



The 'specific' category



The first recognition in multiple EU countries of an operational authorisation

	Luftfahrt-Bundesamt Bundesoberbehörde im Geschäftsbereich des Bundesministeriums für Verkehr und digitale Infrastruktur (BMVI)				
Luftfahrt-Bundesamt 38144 Braunschweig					
1. UAS ope	erator data				
1.1 UAS operator registration number	ITE6VmhDmk (EASA ID: ITAc4ge81s0pldgo)				
1.2 UAS operator name	FlyingBasket				
1.3 Operational point of contact					
Name	Moritz Moroder				
Telephone	+39 0471 1832431				
Fax	-				
Email	moritz.moroder@flyingbasket.com				
1.4 Issuing Authority and Authorization number of Operational Authorisation	Italy 2021/001/AO				
2. Updated Mitigation Me	easures for local conditions				
2.1 Document name or document list and revision describing the intended flight location, including operational volume and buffer description and updated mitigation measures.	FlyingBasket Demo Operation for Bayerische Staatsforsten including Updated Mitigations for Cross Border operations, FlyingBasket Flight Operations Version: 2.0.0 Export date: 2021-04-16				
2.2 Intended geographical location(s) (name of location, center coordinates)	- Bavarian Forestry area Außerwald FATO 47*44'58.6854" 12°18'57.5886" 47*44'46.9"N 12*19'00.2"E 47*44'50.0"N 12*19'19.4"E 47*44'59.8"N 12*19'18.9"E 47*45'07.7"N 12*19'17.6"E				
2.3 Achieved level of robustness for the strategic mitigation measures for ground and air risk	air risk: N/A ground risk: medium				
2.4 Achieved level of robustness of the amended Emergency Response Plan for the intended location	ERP: medium				





Design verification of drones

operated in the specific category

Your safety is our mission.

Scope: Design elements



- → Technical mitigations
- → Design related OSOs

Enhanced Containment (SORA step 9)

Ŋ	OSO		ΙΔΟ							
	number				Ш	IV	V	VI		
N		Technical issue with the UAS								
	OSO#02	UAS manufactured by competent and/or proven entity (design)	0	0	L	М	Н	Н		
S	OSO#04	UAS developed to authority recognised design standards	0	0	L	L	М	Н		
N	OSO#05	UAS is designed considering system safety and reliability	0	0	L	М	Н	Н		
S	OSO#06	C3 link performance	0	L	L	М	Н	Н		
S	OSO#10	Safe recovery from a technical issue	L	L	М	М	Н	Н		
	OSO#12	UAS designed to manage the deterioration of external systems supporting UAS operations	L	L	М	М	Н	Н		
	OSO#13	External services supporting UAS operations	L	L	М	Н	Н	Н		
	OSO#18	Automatic protection of the flight envelope	0	0	L	М	Н	Н		
	OSO#19	Safe recovery from human error	0	0	L	М	М	Н		
	OSO#20	A human factors evaluation	0	L	L	М	М	Н		
	OSO#24	adverse environmental conditions	0	0	М	Н	Н	Н		
J		Technical mitigations								
M2 M2 — Effects of ground impact are reduced Level of ro							robustness M, H			

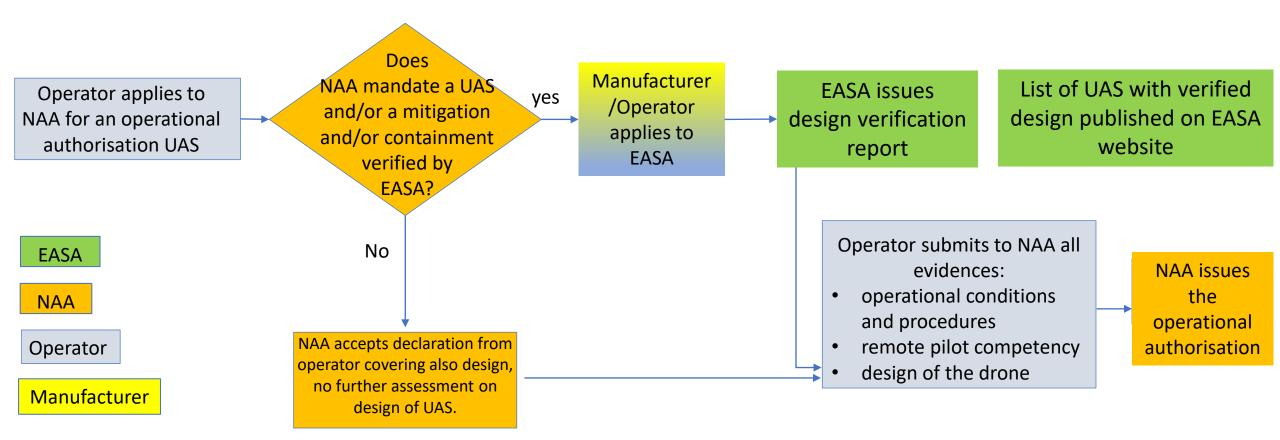
Step #9 - Adjacent area/airspace considerations

Containment



Process

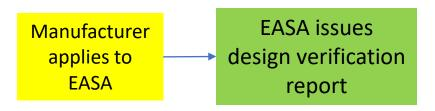
Verification report required by NAA





Process

Manufacturer voluntary applies for a verification report



List of UAS with verified design published on EASA website

EASA

Operator

Manufacturer



Application

Who can apply

- → Any natural or legal person capable to demonstrate design compliance of the UAS, mitigation means, containment (as applicable)
- → Conditions for eligibility:
 - → UAS operated up to SAIL IV
 - → General acceptability of design in relation to the conops



Required knowledge to apply

- → technical know-how about the UAS design aspects linked with the scope of the application or access to relevant design data
- → ability to assess compliance with the technical requirements
- → capacity to perform test activities in a controlled manner for the intended investigation scope (mitigation, containment and / or full design)



Application

How to apply

- → EASA will publish an application form
- → The form will indicate the documents to be provided with the application:
 - → detailed description of the design, including all the configurations to be verified;
 - → CONOPS
 - → risk assessment according to SORA
 - → design verification basis;
 - → a design verification program for the demonstration of compliance
 - → project schedule, including the major milestones





Design verification basis

- The design verification basis should be developed starting from the SC Light UAS
 - identifying applicable requirements according to scope of the CONOPS and risk assessment
- Design verification basis may cover one or more of the following:
 - mitigation means linked with the design;
 - enhanced containment function
 - full design of the UAS



Design verification process

- For each element of the design verification basis applicant needs to provide a Means of Compliance (MoC)
 - MoC might be based on traditional means (as analisys, lab test etc..) or on extensive functional tests
- Organisational measures (design process, configuration control, etc.) may be checked
- EASA might witness parts of the tests, perform design inspections and compliance reviews
- Verification scope set to ensure consistency with the CONOPS and related safety considerations (UAS design, containment performance, integrity of mitigation means, ...)



Content of the design verification report

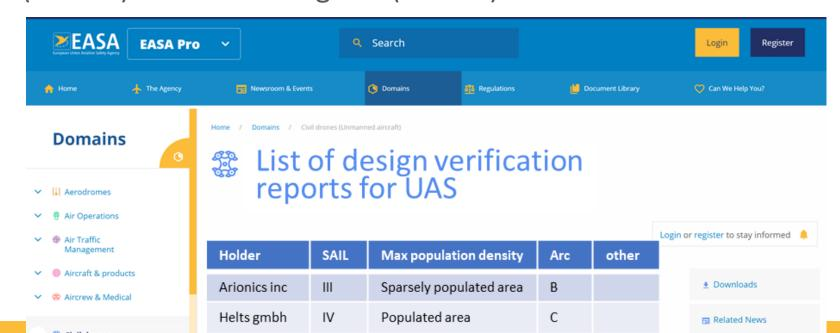
The design verification report will include:

- → Reference to applicable documents from the manufacturer
- → Suitable SAIL, Ground and Air Risk class, operational environment
- → Conditions / limitations under which the design is expected to perform adequately including as applicable e.g.
 - → minimum ground/air buffers
 - → Limits for density of population
 - → RF environment
 - \rightarrow ..
 - → Specific elements regarding CAW
- → Design Verification Report is a not a type certificate recognition only inside EASA MSs



Who can use the design verification report

- EASA will publish the list of design verification reports (with main data, similar to STC list)
- Design verification report can be shared by the holder
- Verified designs can be used by any operator in EASA MS and, if the UAS is operated within the conditions defined by EASA, no additional EASA involvement is needed
- UAS operator responsible to demonstrate to NAA compliance with all remaining OSOs, including production (OSO#1) and continuing AW (OSO#3)





Type certificate according to Part 21

- According to Art 40 of regulation 2019/947, NAA may mandate in the operational authorization to use a UAS complaint with Part 21 and Regulation (EU) 1321/2014 (continuing AW)
 - Considered not proportionate for UAS operated in SAIL III and IV
 - NAA should require a TC or RTC only for UAS operated in SAIL V and VI
- Manufacturer may voluntary apply for a TC or RTC for UAS intended to be operated in SAIL III or higher
 - It may help business strategy to have a design recognized outside of EU civil system.
 - Regulation (EU) 1321/2014 (continuing AW) will not be applicable, unless required by the NAA in the operational authorization
 - DOA and POA is required



Cost of the design verification report

- → Hourly based
- → Only actual time spent on the project will be charged
- → Depending on the CONOPS and SAIL the scope of the EASA verification may be very different
 - → Limited assessments expected to trigger lower ceiling
 - → More complex projects require dedicated assessment
 - → Charged by hourly fees, but it is expected to not exceed 180hrs (except for complex projects)
 - → EASA efforts highly dependent on the completeness and adequateness of information from the applicant







Questions

Your safety is our mission.



