



TYPE-CERTIFICATE

DATA SHEET

EASA.A.060

Ae 270

Type Certificate Holder:

AIRCRAFT INTEGRATED SOLUTIONS LTD

The Business Centre North Point House North Point Business Park Mallow Road Cork T23AT2P IRELAND

For models: Ae 270

Issue 05: 15 January 2021



TE.CERT.00048-001 © European Union Aviation Safety Agency, 2021. All rights reserved. ISO9001 Certified. Page 1 of 10 Proprietary document. Copies are not controlled. Confirm revision status through the EASA-Internet/Intranet.



0.I. Table of Content

SECTION 0:

0.I. Table of Content

SECTION A: Ae 270

- A.I. General
- A.II. Certification Basis
- A.III. Technical Characteristics and Operational Limitations
- A.IV. Operating and Service Instructions
- A.V. Notes

ADMINISTRATIVE SECTION

- I. Acronyms
- II. Type Certificate Holder Record
- III. Change Record



TE.CERT.00048-001 © European Union Aviation Safety Agency, 2021. All rights reserved. ISO9001 Certified. Page 2 of 10 Proprietary document. Copies are not controlled. Confirm revision status through the EASA-Internet/Intranet.

Issue: 04

Ae 270

Normal

Cork T23AT2P Ireland

Aircraft Integrated Solutions Ltd

North Point Business Park Mallow Road

S4A, SOLUTIONS FOR AVIATION S.L.

AERO Vodochody AEROSPACE a.s.

13.11.1998; last update 15.12.2004

08.06.1998; last update 15.12.2004

The Business Centre North Point House

C/Corazon de Maria 48B

250 70 Odolena Voda CZECH REPUBLIC

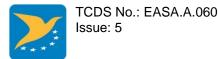
12 December 2005

28002 Madrid **SPAIN**

U letiště 374

N/A

Date: 17 April 2018



A.I. General

Data Sheet No.: EASA.A.060

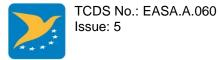
- 1. a) Type: b) Variant:
- 2. Airworthiness Category:
- 3. Type Certificate Holder:
 - 4. Contracted DOA Holder: See Note 2.
 - 5. Manufacturer:
 - 6. Certification Application Date: a. To CAA CZ b. To FAA c. To EASA
 - 7. EASA Type Certification Date:

A.II. Certification Basis

- 1. Reference Date for determining the applicable requirements: FAA: CRI G-1 Stage 4, issued 3.6.2005
- 2. (Reserved)
- 3. (Reserved)
- 4. Certification Basis:

- CAA CZ: CRI A-1 Stage 6, issued 14.6.2004
- 14 CFR 23 Amdt. 23-55, Eff. 3/1/2002 14 CFR 34 Amdt. 34-3, Eff. 2/3/1999 14 CFR 36 Amdt. 36-24, Eff. 8/7/2002
- Special Condition to 14 CFR 23.137 FAA ELOS to 14 CFR 23.145(b)(2) FAA ELOS to 14 CFR 23.145(b)(4)
- 5. Airworthiness Requirements: 14 CFR 23 Amdt. 23-55, Eff. 3/1/2002
- 6. Requirements elected to comply: None
- 7. EASA Special Conditions: HIRF

TE.CERT.00048-001 © European Union Aviation Safety Agency, 2021. All rights reserved. ISO9001 Certified. Page 3 of 10 Proprietary document. Copies are not controlled. Confirm revision status through the EASA-Internet/Intranet.



8. EASA Exemptions:	None
9. EASA Equivalent Safety Findings:	None
10. EASA Environmental Standards:	14 CFR 36 Amdt. 36-24, Eff. 8/7/2002 ICAO Annex 16, Chapter 10

A.III. Technical Characteristics and Operational Limitations

1.	Type Design Definition	BPOH01CZ - Ae 270 BMAI01CZ - Ae 270	Technical Specification Flight Manual; Maintenance Manual st of Valid Drawings
2.	Description:	Single-engine turboprop crew), low-wing airplane,	o, ten seats (including the all-metal construction
3.	Equipment:		o. BEQL01CZ / BEQL01EN I, Doc. No. BPOH01CZ /
4.	Dimensions:	Wing Span Total Length Maximum Height Wing Area	14.130 m 12.230 m 4.783 m 21.00 m ²
5.	Engine:	No. Manufacturer: Model: Certification basis: Type Certificate: - Transport of Canada Ty - FAA Type Certificate	1 Pratt & Whitney Canada PT6A-66A 14 CFR 33, Amdt. 33-10 ype Certificate TCDS E21 TCDS E26NE

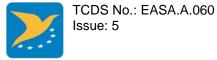
- EASA Type Certificate TCDS IM.E.008

5.1 Engine Limits:

Power Setting	Power	Мк 1	Ng	n _p	Max. ITT	Oil Pressure 2	Oil Temperature 4
	[SHP (kW)]	[lb ft]	[%]	[RPM]	[°C]	[psi]	[°C]
Takeoff	850 <u>(</u> 634)	2,230	104	2,000	800	100 to 135	0 to 104
Max. Continuous	9				800 8		
Max. Climb	850 <u>(</u> 634)				785		10 to 104
Max. Cruise	10				7		
Ground Idle			65 3		785	min. 60	-40 to 110
Flight Idle			73 3				
Starting					1000 max. 5 s	max. 200	min. –40
Transient		2,750 max. 20 s	104	2,205 6	870 max. 20 s	40 to 200 max. 20 s	0 to 110 5
Max. Reverse	800 (597)			1900	780	100 to 135	0 to 104



TE.CERT.00048-001 © European Union Aviation Safety Agency, 2021. All rights reserved. ISO9001 Certified. Page 4 of 10 Proprietary document. Copies are not controlled. Confirm revision status through the EASA-Internet/Intranet.

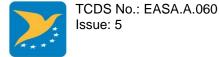


- For propeller speed below 1,600 RPM, the torque is limited to 1,100 lb ft.
- Normal oil pressure with gas generator speed above 72 %. At normal oil temperature between 60 to 70° C and torque below 2,000 lb ft the minimum oil pressure is 60 psi. Oil pressures under 90 psi are undesirable. Under emergency conditions, to complete a flight, a lower oil pressure limit of 60 psi is permissible at reduced power level not exceeding 1,100 lb ft torque. If oil pressure drops below 60 psi, shutdown the engine or make a precautionary landing, using minimum power required to sustain flight.

During an extremely cold weather start, oil pressure may reach 200 psi.

- 3 Valid for the (Bleed Air) **ECS** switch in the position **OFF**.
- For increased oil service life, an oil temperature below 80° C is recommended. A minimum oil temperature of 55° C is recommended for fuel heater operation at take-off power.
- 5 Oil temperature limits are -40 to 104° C with limited periods of 10 min at 104 to 110 ° C.
- 6 May be employed in an emergency condition, at all ratings, to complete a flight.
- Climb power may be set by using nominal ITT of 735° C.
- 8 Max. continuous power may be set by using nominal ITT of 750° C.
- Take-off power is limited to 5 minutes. 850 SHP (634 kW) up to 50.1° C OAT.
- **10** 850 SHP (634 kW) up to 44.5° C OAT.

6.	Propeller:		No. Manufacturer: HART Model: HC-E4N-3P/E Type Certificate Number of blades	1 ZELL PROPELLER Inc. 09511FASK/D-630-3 TCDS P10NE 4
	6.1. Sense of Rotation6.2. Diameter:6.3. Pitch:		clockwise 2438 mm	
	Pitch Angle on the rac	dius r=30 in (762 mr	n):	
		- fine pitch	21.5+/- 0.1°	
		- reverse angle	-12.8+/- 0.5°	
		- feather	86.1+/-0.5°	
7.	Fluids:			
	7.1 Fuel:			
	For approved fuel grades refer to the latest valid rev Whitney Canada Service including:	vision of the Pratt &	ives Jet A–50	ASTM-D1655
			Jet A	ASTM–D1655
	00048-001 © European Union Av ary document. Copies are not con	, , ,,	0	•



Jet B	ASTM-D1655
Jet A–1	ASTM–D1655
Jet A–2	ASTM–D1655
JP-4	MIL-PRF-5624
JP–5	MIL-PRF-5624
JP–8	MIL-DTL-83133
JP-8+100	MIL-DTL-83133

7.2. Oil:

For approved oil grades refer to the latest valid revision of the Pratt & Whitney Canada Service Bulletin No. 14001, including: Aero Shell Turbine Oil 500

Royco Turbine Oil 500 Mobil Jet Oil II Castrol 5000 Exxon Turbo Oil 2380 Turbonycoil 525–2A

.

7.3 Coolant:

Not applicable

8. Fluid capacities:

9.1 Fuel:

Total Fuel Tanks Capacity:	Both Tanks	1152 I	(304.4 U.S. Gal)
	Each Tank	576 I	(152.2 U.S. Gal)
Max. Allowable Fuel:	Both Tanks	700 I	(185.0 U.S. Gal)
	Each Tank	350 I	(92.5 U.S. Gal)
Usable Fuel:	Both Tanks On	653.0 l	(172.6 U.S. Gal)
	Single Tank On	326.5 l	(86.3 U.S. Gal)
Unusable Fuel:	Both Tanks On	47.0 l	(12.4 U.S. Gal)
	Single Tank On	23.5 I	(6.2 U.S. Gal)
Maximum Allowable Fuel Unb	alance	45 I	(12 U.S. Gal)

8.2 Oil:

Total Capacity:	14.0	(14.8 U.S. Quarts)
Drain Quantity:	13.7 l	(14.5 U.S. Quarts)
Operating Range:	1.50 l	(1.6 U.S. Quarts)

9. Air Speeds:

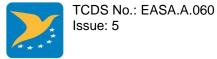
V _{MO} (maximum operating speed) - up to 16400 ft		205 KIAS
M_{MO} (maximum operating speed) - above 16400 ft	0.42	
V _A (Manoeuvring Speed at 3800 kg)		154 KIAS
VFE (Maximum Flap Extended Speed)		
	FE20	148 KIAS
flaps 36° V _F	FE36	125 KIAS

VLO (Maximum landing gear operating speed)

132 KIAS

TE.CERT.00048-001 © European Union Aviation Safety Agency, 2021. All rights reserved. ISO9001 Certified. Page 6 of 10 Proprietary document. Copies are not controlled. Confirm revision status through the EASA-Internet/Intranet.

Ae 270



	VLE (Maximum landing gear ex	tended speed)	132 KIAS
10. Maximum Ope	rating Altitude		26000 ft
11. Operational 12. Maximum weig	VFR Day, VFR Night, IFR	Flights into known icing	conditions prohibited.
		2.020 km	

Maximum Ramp Weight	3,820 kg	(8,422 lbs)
Maximum Take-off Weight	3,800 kg	(8,377 lbs)
Maximum Landing Weight	3,800 kg	(8,377 lbs)
Maximum Zero Wing Fuel Weight	3,700 kg	(8,157 lbs)

13. Centre of Gravity Range:

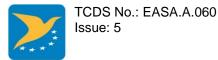
13. Centre of Gravity Range:

We	ight	Forward C.G. Limit				Aft C.G. Limit	
[lbs]	[kg]	[in]	[m]	[% b _{MAC}]	[in]	[m]	[% b _{MAC}]
6,206	2,815	212.8	5.405	21	213.4	5.421	22
7,165	3,250	212.8	5.405	21	-	-	-
7,844	3,558	-	-	-	218.3	5.547	30
8,377	3,800	213.4	5.421	22	218.3	5.547	30

14. Datum:	Reference Datum is a distance of 116.5 in (2.960 m) from the firewall (bulkhead No. 1). The leading edge of the MAC is 199.8 in (5.076 m) aft of the Reference Datum and
15. Mean Aerodynamic Chord (MAC)	The MAC length is 61.7 in (1.568 m).
16. Levelling Means:	Refer to the "Ae 270 Maintenance Manual", Doc. No. BMAI01CZ / BMAI01EN, Chapter 8 or to the applicable Pilot's Operating Handbook and Airplane Flight Manual, Sec. 6
17. Minimum Flight Crew:	1 (Pilot)
18. Maximum Passenger Seating Capacity:	8 passenger seats and 2 crew seats are installed in the flight deck. Maximum of 9 passengers
19. Baggage / Cargo Compartments	
Maximum Weight in Baggage Compartmer	60 kg (133 lbs)
20. Wheels and Tyres	
20.1. Nose Landing Gear Tire: 20.2. Main Landing Gear Tire:	Dunlop DR7730T or Mitas 6,00-6 M1TL Dunlop DR12330T or Mitas 6,5-10 M1TL



TE.CERT.00048-001 © European Union Aviation Safety Agency, 2021. All rights reserved. ISO9001 Certified. Page 7 of 10 Proprietary document. Copies are not controlled. Confirm revision status through the EASA-Internet/Intranet.



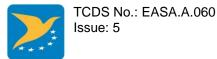
A.IV. Operating and Service Instructions

- Airplane Flight Manual
 "Pilot's Operating Handbook and CAA CZ Approved Airplane Flight Manual", Doc. No. BPOH01CZ (Czech Version), Doc. No. BPOH01EN (English Version), approved by the CAA Cz on 12.12.2005
- Airplane Maintenance Manual "Ae 270 Airplane Maintenance Manual" Doc. No. BMAI01CZ (Czech Version), Doc. No. BPMAI01EN (English Version), approved by the CAA Cz on 8.11.2005

A.V. Notes

- 1. From 29 September 2016 to 16 April 2018, the TC holder obligations were covered by an agreement signed between new TC holder (Aircraft Integrated Solutions Ltd) and Contracted DOA Holder (AERO Vodochody AEROSPACE a.s. / EASA.21J.071).
- Since 17 April 2018, the TC holder obligations are covered by an agreement signed between new TC holder (Aircraft Integrated Solutions Ltd) and Contracted DOA Holder (S4A, SOLUTIONS FOR AVIATION S.L. / EASA.21J.409). For Continued Airworthiness and other technical issues contact directly the Contracted DOA Holder.





ADMINISTRATIVE SECTION

I. Acronyms

N/A

II. Type Certificate Holder Record

Up to 12 May 2013

Aero Vodochody a.s. U letiště 374 250 70 Odolena Voda CZECH REPUBLIC

Up to 28 September 2016

AERO Vodochody AEROSPACE a.s. U letiště 374 250 70 Odolena Voda CZECH REPUBLIC

Since 29 September 2016

Aircraft Integrated Solutions Ltd 29 Harley Street, Suite B W1G 9QR, London UNITED KINGDOM

Since 17 April 2018

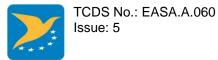
Aircraft Integrated Solutions Ltd International House, 12 Constance Street E16 2DQ, London UNITED KINGDOM

Since 17Jaunuary 2021

Aircraft Integrated Solutions Ltd The Business Centre North Point House North Point Business Park Mallow Road Cork T23AT2P Ireland



TE.CERT.00048-001 © European Union Aviation Safety Agency, 2021. All rights reserved. ISO9001 Certified. Page 9 of 10 Proprietary document. Copies are not controlled. Confirm revision status through the EASA-Internet/Intranet.



III. Change Record

Issue	Date	Changes
01	12 December 2005	Initial issue of TCDS No. EASA.A.060
02	13 May 2013	Change of the TC holder
03	29 September 2016	Change of the TC holder and reissuance of whole document / new layout
04	17 April 2018	Change of the TC holder's address / Change of contracted DOA
05	17 January 2021	Change of the TC holder's address



TE.CERT.00048-001 © European Union Aviation Safety Agency, 2021. All rights reserved. ISO9001 Certified. Page 10 of 10 Proprietary document. Copies are not controlled. Confirm revision status through the EASA-Internet/Intranet.