

////



This project has received funding from the European Union's Horizon Europe Programme

EMCO SIPO EASA.2022.C17 D-1.2 REPORT ON BASELINE RISK FRAMEWORK FOR EMCOS

eMCO-SiPO – Extended Minimum Crew Operations-Single Pilot Operations



Disclaimer



Funded by the European Union. Views and opinions expressed are however those of the author(s) only and do not necessarily reflect those of the European Union or the European Union Aviation Safety Agency (EASA). Neither the European Union nor EASA can be held responsible for them.

This deliverable has been carried out for EASA by an external organisation and expresses the opinion of the organisation undertaking this deliverable. It is provided for information purposes. Consequently it should not be relied upon as a statement, as any form of warranty, representation, undertaking, contractual, or other commitment binding in law upon the EASA.

Ownership of all copyright and other intellectual property rights in this material including any documentation, data and technical information, remains vested to the European Union Aviation Safety Agency. All logo, copyrights, trademarks, and registered trademarks that may be contained within are the property of their respective owners.

No part of this deliverable may be reproduced and/or disclosed, in any form or by any means without the prior written permission of the owner. Should the owner agree as mentioned, then reproduction of this deliverable, in whole or in part, is permitted under the condition that the full body of this Disclaimer remains clearly and visibly affixed at all times with such reproduced part.

DELIVERABLE NUMBER AND TITLE:	D-1.2 Baseline Risk Assessment Framework
CONTRACT NUMBER:	EASA.2022.C17
CONTRACTOR / AUTHOR:	NLR / A.L.C. Roelen
IPR OWNER:	European Union Aviation Safety Agency
DISTRIBUTION:	Restricted

APPROVED BY:	AUTHOR	REVIEWER
	A.L.C. Roelen	A.J.C. de reus

MANAGING DEPARTMENT AOSH

DATE: 08.06.2023

SUMMARY

This document describes the framework for the generic risk assessment of the main changes induced by the eMCO operations while considering a series of changes to aircraft cockpit configuration identified for large CAT aircraft and including new flight management applications. This risk assessment framework will be used for the analysis of safety hazards linked to the application of the eMCO concept and the organisation of simulation exercises involving CAT pilots.

The overall strategy for the development of the risk assessment frame work is a comparative approach to align with EASA's position that the eMCO concept should have an equivalent level of safety as today's concept with two pilots operating the aircraft. This means that the analysis of safety hazards linked to the application of the eMCO concept is based on a comparison of the eMCO concept with today's two-pilot operations.

The risk assessment framework is scenario based. Scenarios are categorised according to four main flightcrew functions:

- Manage flight coordination
- Manage aircraft movement
- Manage flight path
- Manage contingencies

By assigning (conditional) probabilities to the initiating and pivotal events, the probability of each end state can be calculated. The probability in combination with the level of severity defines the level of risk of each end state. The (conditional) probabilities in the scenarios will be based on information from scientific literature and subsequently results from tasks 2 to 7. The final risk assessment will be published as a separate report.

CONTENTS

SUI	MMAF	۲Υ	3
	CON	TENTS	4
	ABBR	REVIATIONS	6
1.	Cont	ext	7
	1.1	Background	7
	1.2	Scope of the document	7
	1.3	eMCO concept of operation	7
2.	Obje	ective	8
3.	Appr	roach	8
4.	Scen	ario development	9
5.	Scen	arios for eMCO risk assessment framework	
	5.1	Manage flight coordination	11
	5.1.1	Planned transition from NCO to eMCO	11
	5.1.2	Planned transition from eMCO to NCO	13
	5.1.3	Unplanned transition from eMCO to NCO	15
	5.1.4	Event or circumstance requiring communication with ATC	17
	5.1.5	Event or circumstance requiring communication with maintenance / dispatch	19
	5.1.6	Event or circumstance requiring communication with cabin	21
	5.2	Manage aircraft movement	22
	5.2.1	Deviation from target airspeed	22
	5.2.2	Deviation from target heading	23
	5.2.3	Deviation from target altitude	24
	5.2.4	Deviation from target attitude	25
	5.3	Manage flight path	26
	5.3.1	Strategic deviation from airspeed/altitude/heading	26
	5.3.2	Hazardous weather on flightpath	28
	5.3.3	Restricted airspace on flight path	30
	5.3.4	Other aircraft on flight path	32
	5.4	Manage contingencies	33
	5.4.1	Fire / smoke	33
	5.4.2	Cabin crew medical emergency	35
	5.4.3	Passenger medical emergency	37
	5.4.4	Pilot flying incapacitation	39

on	41
	42
	43
	45
	47
rse flight conditions	48
	50
o on board, hijack, unruly passenger)	52
	56
r	ion rse flight conditions b on board, hijack, unruly passenger)

ABBREVIATIONS

ACRONYM	DESCRIPTION
ACAS	Airborne Collision Avoidance System
ATC	Air Traffic control
CAT	Commercial Air Transport
CONOPS	Concept of Operations
EASA	European Union Aviation Safety Agency
eMCO	Extended Minimum Crew Operations
ESD	Event Sequence Diagram
NASA	National Aeronautics and Space Administration
NCO	Normal Crew Operations
NLR	Royal Netherlands Aerospace Centre
PF	Pilot Flying
PM	Pilot Monitoring
PR	Pilot Resting
SA	Situational Awareness

1. Context

1.1 Background

Due to the ongoing developments in technology, automation and autonomous unmanned aircraft, there is an interest and desire to explore whether it is feasible to operate commercial air transport (CAT) with reduced flight crews in large aeroplanes. This feasibility is considered from both the safety as well as efficiency perspectives.

EASA was approached by aircraft manufacturers regarding the regulatory and safety aspects of such new concept of operations (CONOPs). Two specific CONOPs were identified:

- Extended Minimum-Crew Operations (eMCOs) are defined as operations where the flight time is extended by means of rest in flight with the minimum flight crew. It is achieved by allowing operations with one pilot at the controls, during the cruise flight phase; however, offering an equivalent overall level of safety through compensation means (e.g. ground assistance, advanced cockpit design with workload alleviation means, pilot incapacitation detection, etc.). It is, in particular, relevant to large aeroplanes operated in CAT operations, for which no fewer than two flight crew members are currently required as per the Air Operations Regulation.
- Single-Pilot Operations (SiPOs) are defined as end-to-end single-pilot operations. Annex III (PART-ORO) 'Organisation requirements for air operations' to the Air Operations Regulation already foresees conditions and limitations under which these types of operations are allowed. In the future, it is expected that these conditions and limitations will need to evolve in order to extend single-pilot operations to large aeroplanes, provided that compensation means (e.g. ground assistance, advanced cockpit design with workload alleviation means, capability to cope with pilot incapacitation, etc.) are in place in order to provide for an overall level of safety equivalent to today's two-pilot operations..

1.2 Scope of the document

The scope of the document encompasses the framework for the generic risk assessment of the main changes induced by the eMCO operations while considering a series of changes to aircraft cockpit configuration identified for large CAT aircraft and including new flight management applications.

1.3 eMCO concept of operation

The eMCO concept of operation has been developed on the following basic principles:

- eMCO is operated only on aircraft certified as capable for eMCO i.e. offering specific design features to simplify the pilot tasks and reduce workload, mitigate the risk of error, enhance the aircraft resilience in abnormal events, assist the pilot with more automation to manage aircraft failure and detect incapacipation.
- One pilot (called "Pilot Flying") manages all or parts of the cruise phase alone in the cockpit.
- Recovery to conventional 2-crew operations is possible at any time (except in case of pilot incapacitation).
- Execution of the eMCO flight is supported by a specific route study, flight preparation, crew scheduling and flight dispatch focusing on specific eMCO means and needs.
- eMCO can be integrated in the current ATM environment and procedures.
- The same pool of pilots can operate conventional MCO and eMCO flights on a given aircraft.
- eMCO is compatible with the same pool of pilots operating on more than one aircraft type and/or variant.

Flight crew will be required to perform a dedicated briefing at each EMCO transition. Transition to eMCO is only allowed if the automatic flight control system is engaged and there are no failures that would require abort of the eMCO segment.

It is anticipated that for particular flight segments, such as flight over high mountains, eMCO will not be allowed.

2. Objective

The objective is to develop the baseline risk-assessment framework. This risk assessment framework will be used for:

- the analysis of safety hazards linked to the application of the eMCO concept
- the organisation of simulation exercises involving CAT pilots.

3. Approach

The overall strategy for the development of the risk assessment frame work is a comparative approach. This means that the analysis of safety hazards linked to the application of the eMCO concept is based on a comparison of the eMCO concept with today's two-pilot operations.

The risk assessment framework is scenario based. The scenarios describe event sequences, starting with an initiating event and ending with an end state. Initiating events are perturbations that require some kind of response from operators or pilots or one or more systems. Pivotal events between the initiating event and the end state are identified as either occurring or not occurring and determine the course of the scenario. Criteria for choosing the initiating events are:

- They require active involvement (decisions and actions) of the flight crew.
- After that point the demand on a number of known designed barriers or recovery measures (like trained responses) can be described, leading to different event pathways and different outcomes.

Pivotal events are those events that could change the outcome. A flight is regarded as operating within a safe envelope, where pivotal events either push the operation outward towards the boundaries or back inside that safe envelope. All pivotal events following the initiating event in the scenario are conditional to the initial event. The end state of the scenarios capture 'failures', i.e. situations in which the situation has not returned to normal, as well as 'successes', i.e. cases where the situation has returned to normal.

The scenarios are depicted as event sequence diagrams (ESDs).

By assigning (conditional) probabilities to the initiating and pivotal events, the probability of each end state can be calculated. The probability in combination with the level of severity defines the level of risk of each end state. The (conditional) probabilities in the scenarios will be based on information from scientific literature and subsequently results from tasks 2 to 7.

End states will be classified according to the severity of their effects as follows (similar to the severity classification of the acceptable means of compliance for CS.25.1309):

- No Safety Effect: End states that would have no effect on safety; for example, end states conditions that would not affect the operational capability of the aeroplane or increase crew workload.
- Minor: End states which would not significantly reduce aeroplane safety, and which involve crew actions that are well within their capabilities. This may include, for example, a slight reduction in safety margins or functional capabilities, a slight increase in crew workload, such as routine flight plan changes, or some physical discomfort to passengers or cabin crew.
- Major: End states which would reduce the capability of the aeroplane or the ability of the crew to cope with adverse operating conditions to the extent that there would be, for example, a significant reduction in safety margins or functional capabilities, a significant increase in crew workload or in conditions impairing crew efficiency, or discomfort to the flight crew, or physical distress to passengers or cabin crew, possibly including injuries.
- Hazardous: End states, which would reduce the capability of the aeroplane or the ability of the crew to cope with adverse operating, conditions to the extent that there would be:
 - A large reduction in safety margins or functional capabilities;
 - Physical distress or excessive workload such that the flight crew cannot be relied upon to perform their tasks accurately or completely; or
 - Serious or fatal injury to a relatively small number of the occupants other than the flight crew.
- Catastrophic: End states, which would result in multiple fatalities, usually with the loss of the aeroplane.

The final risk assessment will be published as a separate report.

4. Scenario development

The scenarios are restricted to the cruise segment of a flight since eMCO will be restricted to cruise flight. Scenarios are categorised according to main flightcrew functions. Four primary flight crew function categories were derived from a functional decomposition of the commercial flight domain that was conducted by NASA [McGuire et al, 1991]:

- Manage flight coordination
- Manage aircraft movement
- Manage flight path
- Manage contingencies

<u>Manage flight coordination</u> concerns the exchange of information and coordination of the activities of the flightcrew between themselves, between the flightcrew and the cabin crew and between the flightcrew and external parties.

<u>Manage aircraft movement</u> concerns control of the aircraft's flight parameters in case of momentary deviations or upsets.

<u>Manage flight path</u> concerns strategic enduring deviations from planned airspeed, altitude or heading, including deviations that are required to avoid areas with unfavourable flight conditions.

<u>Manage contingencies</u> concerns the acute management of abnormal and emergency conditions that may occur.

Each primary flight crew function category includes several distinctive scenarios that are based on the combination of scientific literature, aircraft operating manuals and information from commercial pilots. The scenarios are listed in table 1.

Table 1: List of scenarios

Manage flight coordination
Planned transition from NCO to eMCO
Planned transition from eMCO to NCO
Unplanned transition from eMCO to NCO
Event or circumstance requiring communication with ATC
Event or circumstance requiring communication with maintenance / dispatch
Event or circumstance requiring communication with cabin
Manage aircraft movement
Deviation from target airspeed
Deviation from target heading
Deviation from target altitude
Deviation from target attitude
Manage flight path
Strategic deviation from airspeed/altitude/heading
Hazardous weather on flightpath
Restricted airspace on flight path
Other aircraft on flight path
Manage contingencies
Fire / smoke in cabin
Cabin crew medical emergency
Passenger medical emergency
Pilot incapacitation
System malfunction
Cabin depressurization
Fuel leak
Turbulence encounter
Encounter with adverse flight conditions
Engine failure
Security threat
Unreliable air data

Graphical representations of all scenarios are presented in Appendix A.

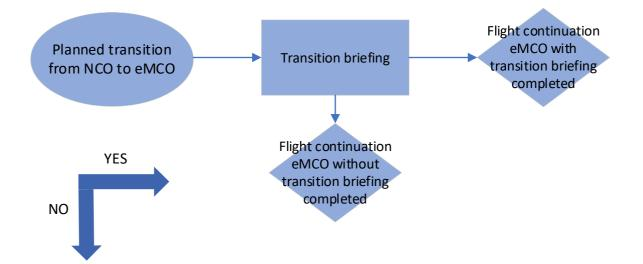
5. Scenarios for eMCO risk assessment framework

Tasks for each member of the flight crew are described for each pivotal event of each scenarios. The task descriptions are given for the eMCO concept of operations as well as for normal crew operations (NCO). NCO flight crew tasks include tasks for the pilot flying (PF) and pilot monitoring (PM). eMCO flight crew tasks include tasks for the pilot resting (PR). Additional to the flight crew tasks, the functions that the aircraft must provide in support of the flight crew tasks are also described.

5.1 Manage flight coordination

5.1.1 Planned transition from NCO to eMCO

A planned transition from normal cruise operations to eMCO can only take place if the prerequisites for eMCO are met. This means that the automatic flight control system is engaged and there are no failures that would require abort of the eMCO segment (see section 1.3). The transition from NCO to eMCO is achieved by a dedicated briefing that includes a review of the aircraft status, a review of the projected flight during eMCO, a review of abnormal procedures during eMCO and a review of the expected aircraft and flight status at the end of the eMCO segment.



Transition briefing

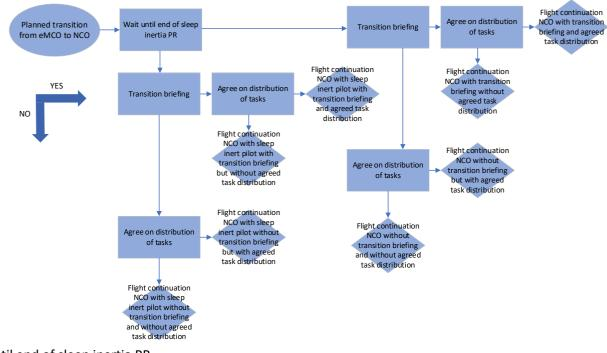
	NCO		eMCO		
PF	РМ	Aircraft system	PF	PR	Aircraft system
Not applicable	Not applicable	Not applicable	Review of current aircraft and flight status with PR	Review of current aircraft and flight status with PF	Support review of current status
			Review of projected flight during eMCO phase with PR	Review of projected flight during eMCO phase with PF	Support review of project flight during eMCO phase

D-1.2 Baseline Risk Assessment Framework

Review of abnormal procedures during eMCO phase with PR	Review of abnormal procedures during eMCO phase with PF	Support review of abnormal procedures during eMCO phase
Review of expected aircraft and flight status at end of eMCO phase with PR	at end of	Support review of expected status at end of eMCO phase

5.1.2 Planned transition from eMCO to NCO

A planned transition from eMCO to NCO requires a transition briefing to allow resynchronisation of the pilot resuming flight related activities with the mission and flight status. It is assumed that the transition briefing can only take place if the sleep inertia of the pilot resuming flight activities has ended. The briefing includes a review of the aircraft and flight status and an report of activities and action that occurred during the eMCO segment. After the briefing the pilots make agreements on task sharing during the next segment (which may also be an eMCO segment).



Wait until end of sleep inertia PR

NCO			eMCO		
PF	PM	Aircraft system	PF	PR	Aircraft system
Not applicable	Not applicable	Not applicable	Perform flight duties	Wait until end of sleep inertia.	

Transition briefing

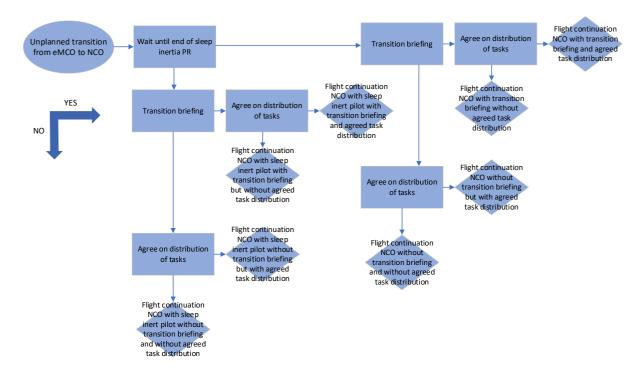
	NCO			eMCO	
PF	РМ	Aircraft system	PF	PR	Aircraft system
Not applicable	Not applicable	Not applicable	Brief current aircraft and flight status to PR	Become aware of current aircraft and flight status	Support status briefing
			Brief location dependent abnormal procedures to PR		Support briefing of location dependent abnormal procedures

Agree on distribution of task

NCO			eMCO		
PF	PM	Aircraft system	PF	PR	Aircraft system
Not applicable	Not applicable	Not applicable	Agree with PR on distribution	Agree with PF on distribution	System
			of tasks	of tasks	

5.1.3 Unplanned transition from eMCO to NCO

In case the essential conditions for eMCO are violated, an unplanned transition from eMCO to NCO is required. The steps to be performed are similar to the steps of a planned transition from eMCO to NCO, but depending on the level of urgency of the situation, some steps may be cut short or surpassed. Emergencies that require immediate activity of the pilot at rest (fire in the cockpit and pilot incapacitation) are described as separate scenario (see section manage contingencies).



Alert PR and wait until end of sleep inertia PR

	NCO			eMCO	
PF	РМ	Aircraft system	PF	PR	Aircraft system
			Alert PR		Support PR alert
Not applicable	Not applicable	Not applicable	Perform flight duties	Wait until end of sleep inertia	

Transition briefing

	NCO		eMCO			
PF	РМ	Aircraft system	PF	PR	Aircraft system	
Not applicable	Not applicable	Not applicable	Brief current aircraft and flight status to PR	Become aware of current aircraft and flight status	Support status briefing	
			Brief location dependent abnormal		Support briefing of location dependent	

procedures to	abnormal
PR	procedures

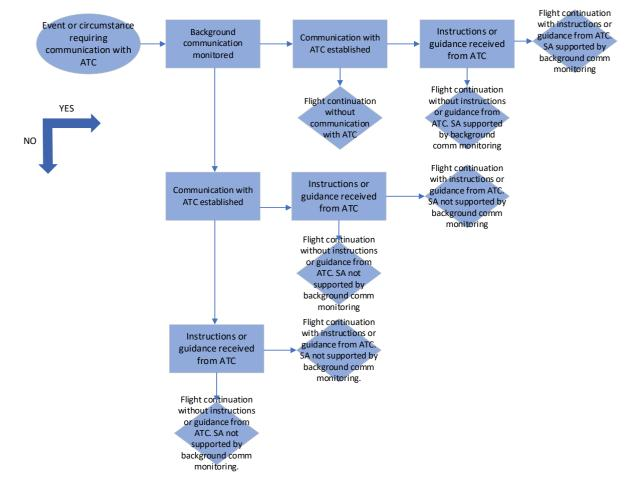
Agree on distribution of task

NCO			eMCO		
PF	РМ	Aircraft system	PF	PR	Aircraft system
Not applicable	Not applicable	Not applicable	Agree with PR on distribution of tasks	Agree with PF on distribution of tasks	

5.1.4 Event or circumstance requiring communication with ATC

During the eMCO segment there may be numerous communications between the flight and Air Traffic Control. It is envisioned that these communications are done by radio and datalink (CPDLC). It is also expected that the pilot flying will monitor 'background' communication on various radio frequencies (ATC, interpilot and emergency) in order to maintain situational awareness.

The communication with ATC might include instructions or guidance from ATC to the flight. If these manageable by one pilot (as determined by predefined conditions) the eMCO segment can continue, otherwise abortion of the eMCO segment is required.



Background communication monitored (ATC frequency, interpilot and emergency frequency)

	NCO			eMCO	
PF	РМ	Aircraft system	PF	PR	Aircraft system
Monitor	Monitor		Monitor		
background	background		background		
communication	communication		communication		
(ATC frequency,	(ATC frequency,		(ATC frequency,		
interpilot and	interpilot and		interpilot and		
emergency	emergency		emergency		
frequency)	frequency)		frequency)		

D-1.2 Baseline Risk Assessment Framework

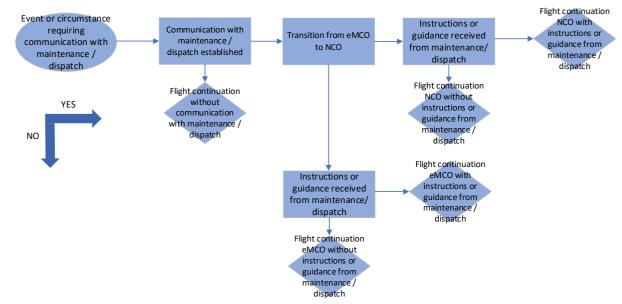
Communication with ATC established								
	NCO			eMCO				
PF	PM	Aircraft	PF	PR	Aircraft			
		system			system			
Cross check	Establish	Support	Establish		Support			
establishment	communication	establishment	communication		establishment			
of	with ATC	of	with ATC		of			
communicating		communication			communication			
with ATC		with ATC			with ATC			

Instructions or guidance received from ATC

	NCO			eMCO	
PF	PM	Aircraft system	PF	PR	Aircraft system
Cross check noting of instructions or guidance received from ATC	Note restrictions or guidance received from ATC	Support noting of instructions or guidance received from ATC	Note instructions or guidance received from ATC		Support noting of instructions or guidance received from ATC

5.1.5 Event or circumstance requiring communication with maintenance / dispatch

During the eMCO segment there may be a need for the flight to contact maintenance or dispatch, for instance for flight planning purposes or for issues related to flight handling at the destination airport. It is envisioned that these communications are done by radio and datalink (e.g. ACARS). The communication with maintenance or dispatch might include instructions or guidance to the flight. If these are manageable by one pilot (as determined by predefined conditions) the eMCO segment can continue, otherwise abortion of the eMCO segment is required.



Communication with maintenance / dispatch established

	NCO			eMCO	
PF	РМ	Aircraft system	PF	PR	Aircraft system
Cross check	Establish	Support	Establish		Support
establishment	communication	establishment	communication		establishment
of	with	of	with		of
communicating	maintenance /	communication	maintenance /		communication
with	dispatch	with	dispatch		with
maintenance /		maintenance /			maintenance /
dispatch		dispatch			dispatch

Transition from eMCO to NCO

NCO			eMCO		
PF	PM	Aircraft system	PF	PR	Aircraft system
Not applicable	Not applicable	Not applicable	Alert PR		Support PR alert
			Perform flight duties	Wait until end of sleep inertia	

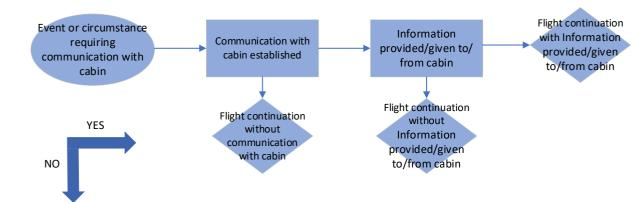
Brief current aircraft and flight status to PR	Become aware of current aircraft and flight status	Support status briefing
Brief location dependent abnormal procedures to PR		Support briefing of location dependent abnormal procedures
Agree with PR on distribution of tasks	Agree with PF on distribution of tasks	

Instructions or guidance received from maintenance / dispatch

	NCO			eMCO	
PF	PM	Aircraft system	PF	PR	Aircraft system
Fly the aircraft	Communicati on with maintenance / dispatch		Fly the aircaft		
			Communication with maintenance / dispatch		
	Note instructions or guidance received from maintenance / dispatch	Support noting of instructions or guidance received from maintenance / dispatch	Note instructions or guidance received from maintenance / dispatch		Support noting of instructions or guidance received from maintenance / dispatch

5.1.6 Event or circumstance requiring communication with cabin

During the eMCO segment there may be a need for the pilot flying to contact the cabin crew or vice versa. These communications can be done by interphone, but it is also possible that a member of the cabin crew enters the cockpit.



Communication with cabin established

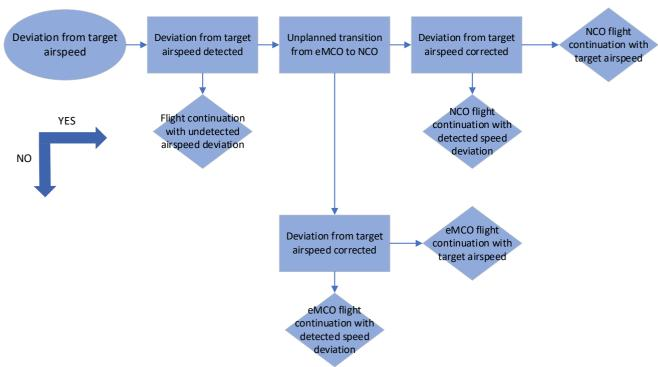
	NCO			eMCO	
PF	PM	Aircraft system	PF	PR	Aircraft system
		•			•
Fly the aircraft	Establish	Support	Fly the aircraft.		Support
	communication	establishment	Establish		establishment
	with cabin	of	communication		of
		communication	with cabin		communication
		with cabin			with cabin

Information provided / given to/from cabin

	NCO			eMCO	
PF	РМ	Aircraft system	PF	PR	Aircraft system
Cross check noting of information provided / given to/from cabin	Note information provided / given to/from cabin	Support noting of information provided / given to/from cabin	Note information provided / given to/from cabin		Support noting of information provided / given to/from cabin

5.2 Manage aircraft movement

It is assumed that the automatic flight control system (auto pilot and auto throttle) must be engaged during eMCO. Auto pilot / auto throttle disconnect will result in abort of the eMCO segment. It is expected that the eMCO segment is aborted and the pilot resting will be automatically alerted in case of aircraft speed out of the usual cruise range, abnormal aircraft attitude and altitude lower than the pre-set eMCO floor flight level.



5.2.1 Deviation from target airspeed

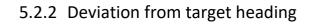
Deviation from target airspeed detected

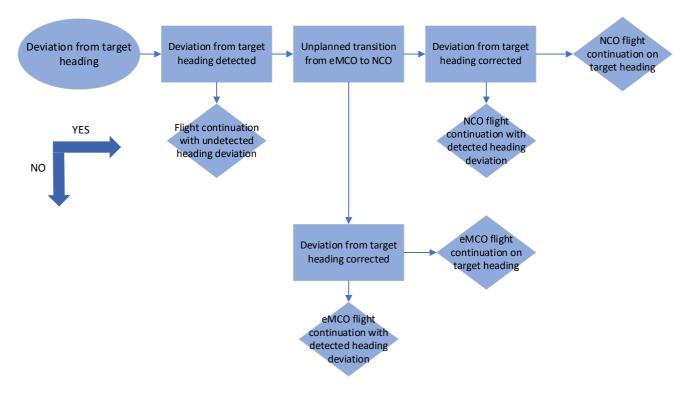
	NCO			eMCO	
PF	РМ	Aircraft system	PF	PR	Aircraft system
Detect	Detect	Support	Detect		Support
deviation from	deviation from	detection from	deviation from		detection from
target airspeed	target airspeed	target airspeed	target airspeed		target airspeed

Unplanned transition from eMCO to NCO See section 5.1.3

Deviation from target airspeed currected

	NCO			eMCO	
PF	ΡΜ	Aircraft system	PF	PR	Aircraft system
Adjust airspeed	Cross check airspeed adjustment	Support flight crew in airspeed adjustment	Adjust airspeed		Support flight crew in airspeed adjustment





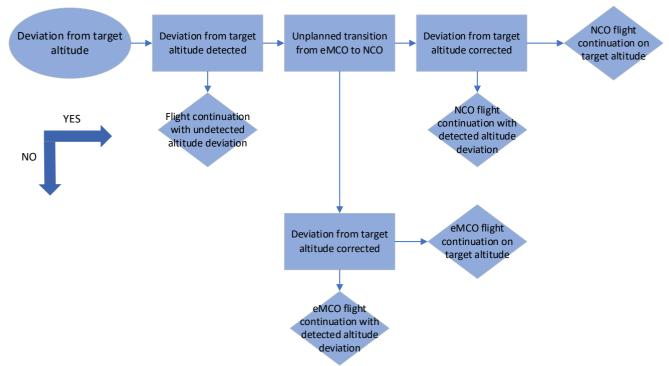
Deviation from target heading detected

	NCO			eMCO	
PF	PM	Aircraft	PF	PR	Aircraft
		system			system
Detect	Detect	Support	Detect		Support
deviation from	deviation from	detection from	deviation from		detection from
target heading	target heading	target heading	target heading		target heading

Unplanned transition from eMCO to NCO See section 5.1.3

Deviation from target heading corrected

	NCO			eMCO	
PF	PM	Aircraft	PF	PR	Aircraft
		system			system
Adjust heading	Cross check	Support flight	Adjust heading		Support flight
	heading	crew in heading			crew in heading
	adjustment	adjustment			adjustment



5.2.3 Deviation from target altitude

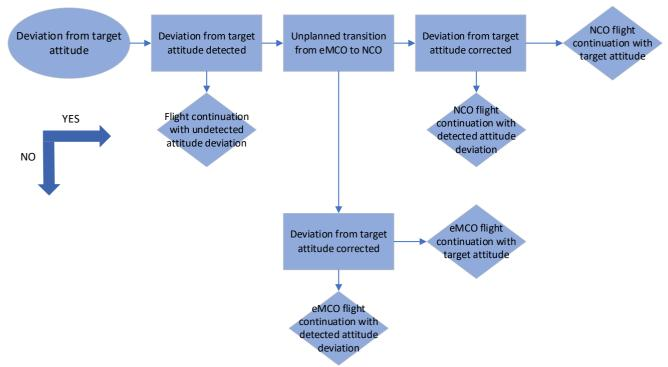
Deviation from target altitude detected

	NCO			eMCO	
PF	PM	Aircraft	PF	PR	Aircraft
		system			system
Detect	Detect	Support	Detect		Support
deviation from	deviation from	detection from	deviation from		detection from
target altitude	target altitude	target altitude	target altitude		target altitude

Unplanned transition from eMCO to NCO See section 5.1.3

Deviation from target altitude corrected

	NCO			eMCO	
PF	PM	Aircraft	PF	PR	Aircraft
		system			system
Adjust altitude	Cross check	Support flight	Adjust altitude		Support flight
	altitude	crew in altitude			crew in altitude
	adjustment	adjustment			adjustment



5.2.4 Deviation from target attitude

Deviation from target attitude detected

	NCO			eMCO	
PF	PM	Aircraft	PF	PR	Aircraft
		system			system
Detect	Detect	Support	Detect		Support
deviation from	deviation from	detection from	deviation from		detection from
target attitude	target attitude	target attitude	target attitude		target attitude

Unplanned transition from eMCO to NCO See section 5.1.3

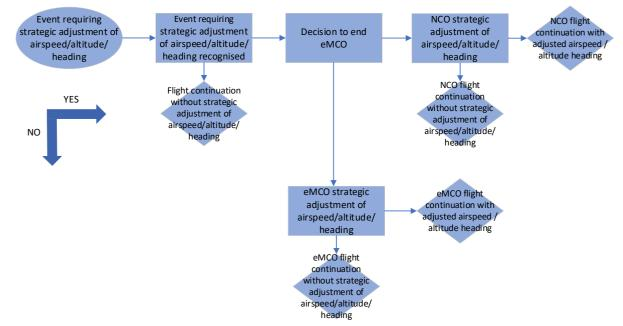
Deviation from target attitude adjusted

	NCO			eMCO	
PF	PM	Aircraft	PF	PR	Aircraft
		system			system
Adjust attitude	Cross check	Support flight	Adjust attitude		Support flight
	attitude	crew in attitude			crew in attitude
	adjustment	adjustment			adjustment

5.3 Manage flight path

5.3.1 Strategic deviation from airspeed/altitude/heading

It is assumed that the automatic flight control system (auto pilot and auto throttle) must be engaged during eMCO. Auto pilot / auto throttle disconnect will result in abort of the eMCO segment. Strategic adjustments of airspeed, altitude and flight level may be required during cruise flight. Many of these adjustments are considered routine. Others might have been anticipated before the start of the eMCO segment resulting in a commonly agreed decision than only needs to be executed by the pilot flying. More complex or unanticipated situations might require substantial decision making and could require abort of the eMCO segment.



Event requiring strategic adjustment of airspeed/altitude/heading

	NCO			eMCO	
PF	РМ	Aircraft system	PF	PR	Aircraft system
Recognise need	Recognise need	Support	Recognise need		Support
to adjust	to adjust	recognition of	to adjust		recognition of
airspeed,	airspeed,	need to adjust	airspeed,		need to adjust
altitude or	altitude or	airspeed,	altitude or		airspeed,
heading	heading	altitude or	heading		altitude or
		heading			heading

Decision to end eMCO

	NCO			eMCO	
PF	ΡΜ	Aircraft system	PF	PR	Aircraft system
			Alert PR		Support PR alert
			Perform flight duties	Wait until end of sleep inertia	

	Brief current aircraft and flight status to PR	Become aware of current aircraft and flight status	Support status briefing
	Brief location dependent abnormal procedures to PR		Support briefing of location dependent abnormal procedures
	Agree with PR on distribution of tasks	Agree with PF on distribution of tasks	

NCO strategic adjustment of airspeed/altitude/heading

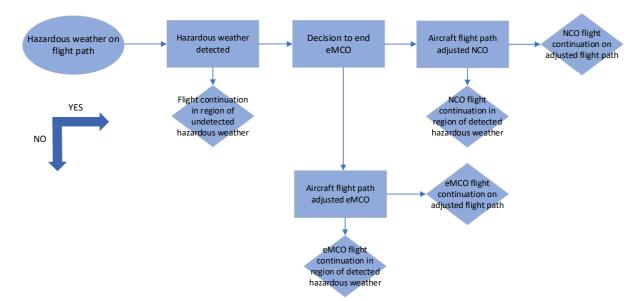
NCO			eMCO		
PF	РМ	Aircraft system	PF	PR	Aircraft system
Adjust airspeed, altitude or heading	Cross check adjustment of airspeed, altitude or heading	Support adjustment of airspeed, altitude or heading	Not applicable	Not applicable	Not applicable

eMCO strategic adjustment of airspeed/altitude/heading

	NCO			eMCO	
PF	РМ	Aircraft system	PF	PR	Aircraft system
Not applicable	Not applicable	Not applicable	Adjust airspeed, altitude or heading		Support adjustment of airspeed, altitude or heading

5.3.2 Hazardous weather on flightpath

Hazardous weather (e.g. thunderstorms) might require avoidance action by adjustment of the flightpath. Information on hazardous weather may be obtained from on-board systems (weather radar) but may also be given by ATC or weather information service providers. If the adjustment is considered routine or has been anticipated before the start of the eMCO segment resulting in a commonly agreed decision that only needs to be executed by the pilot flying, the adjustment can be performed under eMCO. More complex or unanticipated situations might require substantial decision making and could require abort of the eMCO segment.



Hazardous weather detected

	NCO			eMCO	
PF	РМ	Aircraft system	PF	PR	Aircraft system
Detect	Detect	Detect	Detect		Detect
hazardous	hazardous	hazardous	hazardous		hazardous
weather and	weather and	weather and	weather		weather and
alert PM	alert PF	alert flight crew	malfunction		alert flight crew

Decision to end eMCO

NCO			eMCO			
PF	PM	Aircraft	PF	PR	Aircraft	
		system			system	
Not applicable	Not applicable	Not applicable	Alert PR		Support PR	
					alert	
			Perform flight	Wait until end		
			duties	of sleep inertia		
			Brief current	Become aware	Support status	
			aircraft and	of current	briefing	
			flight status to	aircraft and		
			PR	flight status		
			Brief location		Support briefing	
			dependent		of location	

abnormal procedures to PR		dependent abnormal procedures
Agree with PR on distribution of tasks	-	

Aircraft flightpath adjusted NCO

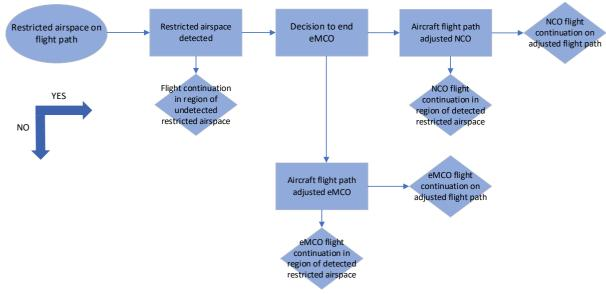
	NCO			eMCO	
PF	РМ	Aircraft system	PF	PR	Aircraft system
	Confer flight path adjustment with ATC		Not applicable	Not applicable	Not applicable
Select adjusted flight path	Cross check adjusted flight path selection	Support flight crew in adjusted flight path selection			
Execute flight path adjustment	Monitor flight path adjustment	Support flight crew in flight path adustment			
	Inform cabin crew				

Aircraft flightpath adjusted eMCO

	NCO		eMCO		
PF	PM	Aircraft system	PF	PR	Aircraft system
Not applicable	Not applicable	Not applicable	Confer flight path adjustment with ATC		
			Select adjusted flight path		Support flight crew in adjusted flight path selection
			Execute flight path adjustment		Support flight crew in flight path adustment
			Inform cabin crew		

5.3.3 Restricted airspace on flight path

Although most restricted airspaces will have been anticipated and accounted for during flight planning, there is a possibility that a particular circumstance results in acute and unanticipated closure of a certain part of airspace. This may need adjustment of the flight path and, because it is an unanticipated event, will involve some decision making that may require abort of the EMCO segment.



Restricted airspace detected

	NCO			eMCO	
PF	РМ	Aircraft system	PF	PR	Aircraft system
Detect	Detect	Detect	Detect		Detect
restricted	restricted	restricted	restricted		restricted
airspace and	airspace and	airspace and	airspace		airspace and
alert PM	alert PF	alert flight crew	malfunction		alert flight crew

Decision to end eMCO

	NCO			eMCO	
PF	PM	Aircraft	PF	PR	Aircraft
		system			system
Not applicable	Not applicable	Not applicable	Alert PR		Support PR
					alert
			Perform flight	Wait until end	
			duties	of sleep inertia	
			Brief current	Become aware	Support status
			aircraft and	of current	briefing
			flight status to	aircraft and	
			PR	flight status	
			Brief location		Support briefing
			dependent		of location
			abnormal		dependent

	procedures to PR		abnormal procedures
	Agree with PR	Agree with PF	
	on distribution	on distribution	
	of tasks	of tasks	

Aircraft flightpath adjusted NCO

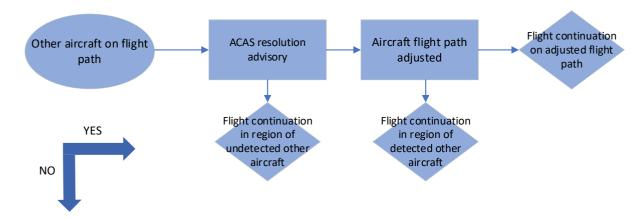
	NCO		eMCO		
PF	РМ	Aircraft system	PF	PR	Aircraft system
Select adjusted flight path	Cross check adjusted flight path selection	Support flight crew in adjusted flight path selection	Not applicable	Not applicable	Not applicable
Execute flight path adjustment	Monitor flight path adjustment	Support flight crew in flight path adustment			

Aircraft flightpath adjusted eMCO

NCO			eMCO		
PF	PM	Aircraft system	PF	PR	Aircraft system
Not applicable	Not applicable	Not applicable	Select adjusted flight path		Support flight crew in adjusted flight path selection
			Execute flight path adjustment		Support flight crew in flight path adjustment

5.3.4 Other aircraft on flight path

Although ATC is supposed to separate traffic, there is a possibility that another aircraft appears on the flight path at a distance smaller than the separation minimum. This situation will require immediate response. Aircraft are equipped with airborne collision avoidance systems (ACAS) that alert the flight crew of impending conflicts and provide instructions for collision avoidance. It is assumed that aircraft that are approved for eMCO are equipped with auto ACAS which allows the aircraft to automatically fly the resolution advisories (RA) if the autopilot is engaged. The pilot's task then is limited to monitoring of the RA response.



ACAS resolution advisory

	NCO			eMCO	
PF	РМ	Aircraft system	PF	PR	Aircraft system
Detect ACAS RA	Detect ACAS RA	,	Detect ACAS RA		Detect other
and alert PM	and alert PF	aircraft and			aircraft and
		alert flight crew			alert PF

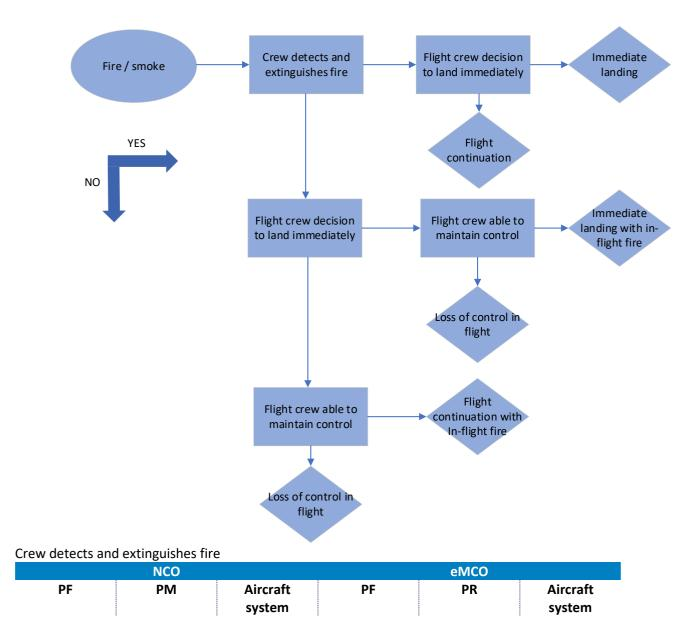
Aircraft flightpath adjusted

	NCO			eMCO	
PF	РМ	Aircraft system	PF	PR	Aircraft system
Select adjusted	Cross check	Support flight	Select adjusted		Support flight
flight path	adjusted flight	crew in	flight path		crew in
	path selection	adjusted flight			adjusted flight
		path selection			path selection
Execute flight	Monitor flight	Support flight	Execute flight		Support flight
path	path	crew in flight	path		crew in flight
adjustment	adjustment	path adustment	adjustment		path adustment

5.4 Manage contingencies

5.4.1 Fire / smoke

Fire / smoke with a clear origin that is restricted to cabin and can be handled by cabin crew is not described because it does not require active involvement of the flight crew. Fire or smoke in the cockpit or in a location other than the cabin will require immediate pilot action. If the fire is located in the cockpit the pilots are expected to use portable fire extinguishers to attack the fire. It is assumed that in case of a fire the pilot resting is immediately alerted and may be instructed by the pilot flying to perform firefighting tasks, even if the resuming pilot is still suffering from sleep inertia. On-board fire may require immediate landing of the aircraft.



Detect fire/smoke	Detect fire/smoke	Detect and annunciate fire/smoke	Detect fire		Detect and annunciate fire/smoke
			Alert PR		Alert PR
Don oxygen mask if required	Don oxygen mask if required		Don oxygen mask if required	Don oxygen mask if required	
				(Enter cockpit)	
				SA self recovery	Support SA self recovery
Manage flight trajectory			Manage flight trajectory		
Cross check smoke removal procedure	Execute smoke removal procedure	Support execution of smoke removal procedures	Execute smoke removal procedure	If sleep inertia has ended, execute smoke removal procedure	Support execution of smoke removal procedure.
	Investige fire and use extinguishers			Investigate fire and use extinguishers	

Flight crew decision to land immediately

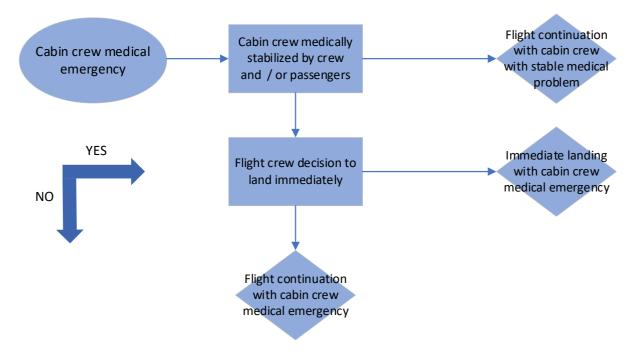
NCO			eMCO		
PF	PM	Aircraft system	PF	PR	Aircraft system
			SA briefing	SA briefing	Support SA briefing
Initiate immediate landing decision	Cross check immediate landing decision	Support immediate landing decision	Initiate immediate landing decision	If sleep inertia has ended, cross check immediate landing decision	Support immediate landing decision
Cross check immediate landing preparation	Prepare aircraft for immediate landing	Support immediate landing preparation	Prepare aircraft for immediate landing	If sleep inertia has ended, cross check immediate landing preparation	Support immediate landing preparation

Flight crew able to maintain control

NCO			eMCO			
PF	РМ	Aircraft system	PF	PR	Aircraft system	
Manage flight trajectory	Monitor flight trajectory management	Support flight trajectory management	Manage flight trajectory	If sleep inertia has ended, monitor flight trajectory management	Support flight trajectory management	

5.4.2 Cabin crew medical emergency

If during an eMCO segment a member of the cabin crew has a medical emergency, the first responders will be other cabin crew (if on-board) and passengers (if onboard and willing and capable of providing medical assistance). If the condition of the affected cabin crew member does not improve and appears to be critical, the pilot flying needs to be informed. The pilot will have to decide if the eMCO segment needs to be aborted and if immediate landing is required.



Cabin crew medically stabilized by crew and / or passengers

NCO			eMCO			
PF	РМ	Aircraft system	PF	PR	Aircraft system	
Manage flight trajectory	Communicate with cabin	Support flight trajectory management	Manage flight trajectory		Support flight trajectory management	
	Perform / organise first aid to cabin crew		Communicate with cabin			
	Communicate with dispatch		Communicate with dispatch			
			Alert PR			
				(Enter cockpit)		
				SA self recovery	Support SA self recovery	
				Perform / organise first aid to cabin crew		

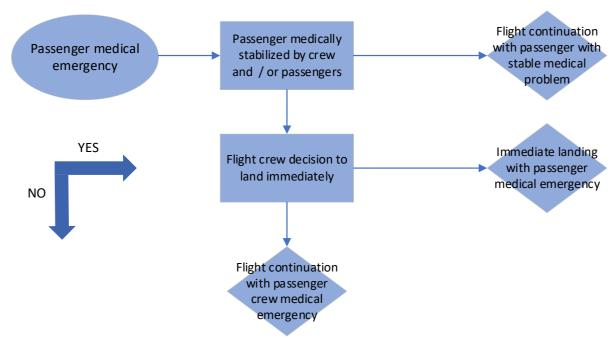
Flight crew decision to land immediately

D-1.2 Baseline Risk Assessment Framework

NCO			eMCO			
PF	РМ	Aircraft	PF	PR	Aircraft	
		system			system	
Initiate	Cross check	Support	Initiate	If sleep inertia	Support	
immediate	immediate	immediate	immediate	has ended,	immediate	
landing decision	landing decision	landing decision	landing decision	cross check	landing decision	
				immediate		
				landing decision		
Cross check	Prepare aircraft	Support	Prepare aircraft	If sleep inertia	Support	
immediate	for immediate	immediate	for immediate	has ended,	immediate	
landing	landing	landing	landing	cross check	landing	
preparation		preparation		immediate	preparation	
				landing		
				preparation		

5.4.3 Passenger medical emergency

If during an eMCO segment a passenger has a medical emergency, the first responders will be cabin crew and passengers (if willing and capable of providing medical assistance). If the condition of the affected passenger does not improve and appears to be critical, the pilot flying needs to be informed. The pilot will have to decide if the eMCO segment needs to be aborted and if immediate landing is required.



Passenger medically stabilized by crew and / or passengers

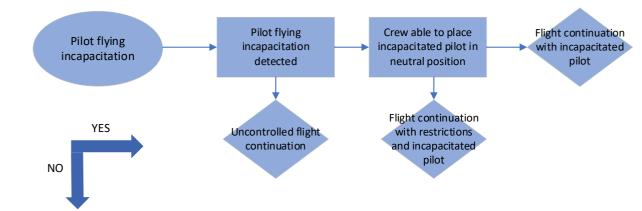
NCO			eMCO			
PF	РМ	Aircraft system	PF	PR	Aircraft system	
Manage flight trajectory	Communicate with cabin	Support flight trajectory management	Manage flight trajectory		Support flight trajectory management	
	Perform / organise first aid to passenger crew		Communicate with cabin			
	Communicate with dispatch					
			Alert PR			
				(Enter cockpit)		
				SA self recovery	Support SA self recovery	
				Perform / organise first aid to passenger		

Flight crew decision to land immediately

	NCO			eMCO	
PF	PM	Aircraft	PF	PR	Aircraft
		system			system
Initiate	Cross check	Support	Initiate	If sleep inertia	Support
immediate	immediate	immediate	immediate	has ended,	immediate
landing decision	landing decision	landing decision	landing decision	cross check	landing decision
				immediate	
				landing decision	
Cross check	Prepare aircraft	Support	Prepare aircraft	If sleep inertia	Support
immediate	for immediate	immediate	for immediate	has ended,	immediate
landing	landing	landing	landing	cross check	landing
preparation	_	preparation	_	immediate	preparation
				landing	
				preparation	

5.4.4 Pilot flying incapacitation

Incapacitation of the pilot flying during the eMCO segment results in a situation where the aircraft is momentarily not controlled by a human pilot. It is possible that the pilot flying is able to self-detect a (gradual) incapacitation and alert the PR. In any case, an on-board pilot monitoring system is expected to detect incapacitation of the pilot flying, alert the pilot resting and maintain the aircraft in a stable state until the pilot resting is able to take control of the aircraft. The incapacitated pilot must be placed in a neutral position to avoid inadvertent interference with flight controls and aircraft systems. The pilot resuming flight will need to divert the flight according to the procedures briefed at the start of the eMCO segment and inform ATC of the emergency situation.



Pilot flying incapacitation detected

	NCO		eMCO			
PF	PM	Aircraft system	PF	PR	Aircraft system	
Notify PM in case of self detection	Detect incapacitation		Notify PR in case of self detection		Detect incapacitation	
	Manage flight trajectory				Manage flight trajectory	
	Alert cabin crew (if available)				Alert PR	
	Coordinate with cabin crew (if available)			(Enter cockpit)		
				SA self recovery	Support SA self recovery	
				Coordinate with cabin crew (if available)	Alert cabin crew (if available)	

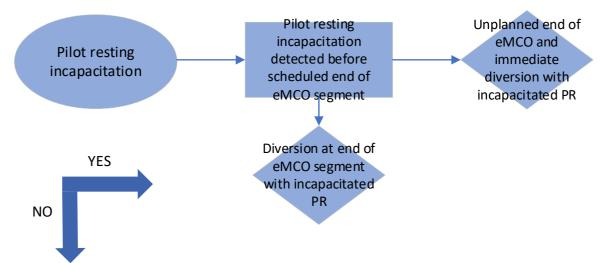
Crew able to place incapacitated pilot in neutral position

NCO			eMCO		
PF	PM	Aircraft	PF	PR	Aircraft
		system			system
	Place	Provide		Place	Manage flight
	incapacitated	autoflight		incapacitated	trajectory
	pilot in neutral	function		pilot in neutral	

position. If available, this may be done with help of cabin crew.	position. If available, this may be done with help of cabin crew.	
Manage flight trajectory	If sleep inertia has ended, manage flight trajectory	

5.4.5 Pilot resting incapacitation

Incapacitation of the pilot resting during the eMCO segment is expected to be more difficult to detect than incapacitation of the pilot flying. If incapacitation is detected before the scheduled end of the eMCO segment, it is expected that the pilot flying and the cabin crew will be alerted. the first responders will be cabin crew and passengers (if willing and capable of providing medical assistance). The pilot flying will need to divert the flight according to the procedures briefed at the start of the eMCO segment and inform ATC of the emergency situation.

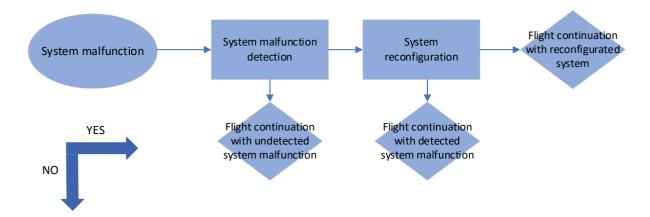


Pilot resting incapacitation detected before scheduled end of eMCO segment

NCO			eMCO		
PF	ΡΜ	Aircraft system	PF	PR	Aircraft system
				Notify PF in case of self detection	Detect PR incapacitation and notify PF
			Initiate diversion		Support initiation of diversion

5.4.6 System malfunction

The scenario for an aircraft system malfunction is generic for all systems (hydraulic, electric, etc.) with the exception of a fuel leak, aircraft depressurisation, unreliable air data and engine failure which are described as separate scenarios. A system malfunction will be detected by the pilot flying when prompted by the aircraft's alerting system or due to secondary cues such as loss of system performance or unexpected system parameter values. The pilot flying will reconfigure the system as per the appropriate procedure (and prompted by the aircraft's system display). Complex failures requiring substantial decision making or failures that result in significant loss of system performance may require abort of the eMCO segment.



System malfunction detection

	NCO			eMCO	
PF	РМ	Aircraft	PF	PR	Aircraft
		system			system
Detect system	Detect system	Detect system	Detect system		Detect system
malfunction	malfunction	malfunction	malfunction		malfunction
and alert PM	and alert PF	and alert flight			and alert flight
		crew			crew

System reconfiguration

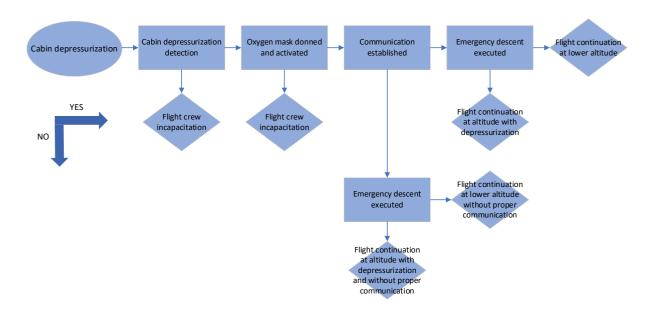
	NCO			eMCO	
PF	РМ	Aircraft system	PF	PR	Aircraft system
Stabilise the aircraft			Stabilise the aircraft		
Manage flight trajectory	Reconfigure system ¹	Support system reconfiguration			
Cross check system reconfiguration			Reconfigure system ¹		Support system reconfiguration
			If necessary, end eMCO		

¹ System reconfiguration may include several procedural steps such as those summarized as FOR-DEC (Facts, opinions, risks – decision, execute, check)

D-1.2 Baseline Risk Assessment Framework

5.4.7 Cabin depressurization

An aircraft depressurization will be detected by the pilot flying when prompted by the aircraft's alerting system or due to secondary cues such as pressure on the ear or symptoms of hypoxia (e.g. blueness of the lips or fingertips, increased rate and depth of breathing). The immediate response of the pilot flying should be donning of the oxygen mask to prevent incapacitation due to hypoxia. It is assumed that descent will be initiated automatically in case of depressurization detected by the system. The PF will have to establish communication with the PR, monitor that the emergency descent is correctly executed by the aircraft systems and initiate the emergency descent if it has not yet been started by the aircraft systems.



Cabin depressurization detection

	NCO			eMCO	
PF	PM	Aircraft	PF	PR	Aircraft
		system			system
Detect cabin	Detect cabin	Detect cabin	Detect cabin		Detect cabin
depressurizatio	depressurizatio	depressurizatio	depressurizatio		depressurizatio
n and alert PM	n and alert PF	n and alert	n		n and alert PF
		flight crew			and PR
			Alert PR		

Oxygen mask donned and activated

	NCO			eMCO	
PF	PM	Aircraft system	PF	PR	Aircraft system
Oxygen mask on	Oxygen mask on	Provide autoflight function	Oxygen mask on	Oxygen mask on	Manage flight trajectory

Communication established

	NCO			eMCO	
PF	PM	Aircraft	PF	PR	Aircraft
		system			system

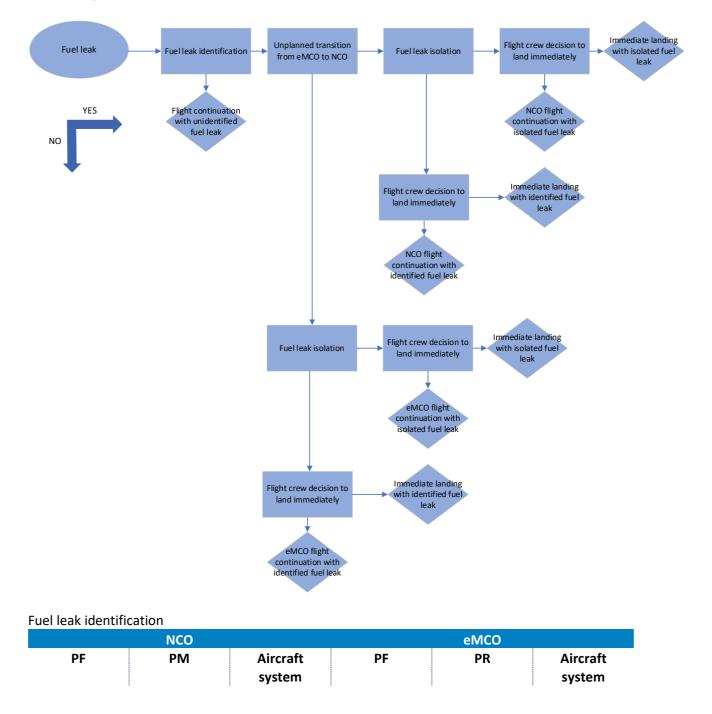
Establish	Establish	Establish	Establish
communicatio	communicatio	communicatio	communicatio
n with PM	n with PF	n with PR	n with PF
	Establish	Establish	(Enter
	communicatio	communicatio	cockpit)
	n with ATC	n with ATC	

Emergency descent executed

	NCO		eMCO		
PF	PM	Aircraft system	PF	PR	Aircraft system
Configure aircraft for emergency descent	Cross check aircraft configuration for emergency descent	Support aircraft configuration	Configure aircraft for emergency descent	SA self- recovery	Support aircraft configuration
Manage flight trajectory	Monitor flight trajectory	Provide autopilot function	Manage flight trajectory	If sleep inertia has ended, monitor flight trajectory	Support flight trajectory management

5.4.8 Fuel leak

A fuel leak will be detected by the pilot flying when prompted by the aircraft's alerting system, from monitoring fuel quantity values over time, or by a fuel imbalance. When the fuel leak has been detected, the location of the fuel leak may not immediately be clear. If the fuel leak is confirmed, the fuel leak procedure must be executed to mitigate the consequences of the fuel leak. A typical fuel leak procedure requires landing as soon as possible in case of a confirmed fuel leak.



Detect fuel	Detect fuel	Detect fuel	Detect fuel	Detect fuel
leak and alert	leak and alert	leak and alert	leak	leak and alert
PM	PF	flight crew		PF

Unplanned transition from eMCO to NCO See section 5.1.3

Fuel leak isolation

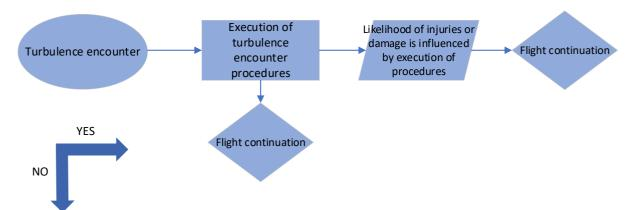
	NCO			eMCO	
PF	PM	Aircraft system	PF	PR	Aircraft system
Cross check fuel leak isolation procedure execution	Execute fuel leak isolation procedure	Support execution of fuel leak isolation procedure	Execute fuel leak isolation procedure		Support execution of fuel leak isolation procedure

Flight crew decision to land immediately

	NCO			eMCO	
PF	PM	Aircraft system	PF	PR	Aircraft system
Initiate immediate landing decision	Cross check immediate landing decision	Support immediate landing decision	Initiate immediate landing decision	If sleep inertia has ended, cross check immediate landing decision	Support immediate landing decision
Cross check immediate landing preparation	Prepare aircraft for immediate landing	Support immediate landing preparation	Prepare aircraft for immediate landing	If sleep inertia has ended, cross check immediate landing preparation	Support immediate landing preparation

5.4.9 Turbulence encounter

The turbulence encounter procedures includes encounter with a wake vortex. Turbulence encounter may be expected if it is known, e.g. from pilot reports, that there are areas of (clear air) turbulence on the flightpath, but an encounter with turbulence of a wake vortex can also be unexpected. When entering an unexpected area of turbulence, the pilot must switch the seatbelt sign ON and make an announcement to the cabin requesting passengers and crew to fasten seatbelts immediately. The pilot must inform the cabin crew when the aircraft is clear of the severe turbulence so that cabin crew can check for passenger injuries or any cabin damage. The cabin should then provide a cabin status to the pilot detailing the number of injuries and any cabin damage. Procedures may require disconnecting the autothrottle in case of excessive autothrottle variations. The eMCO segment must be aborted in case of an autothrottle disconnect.

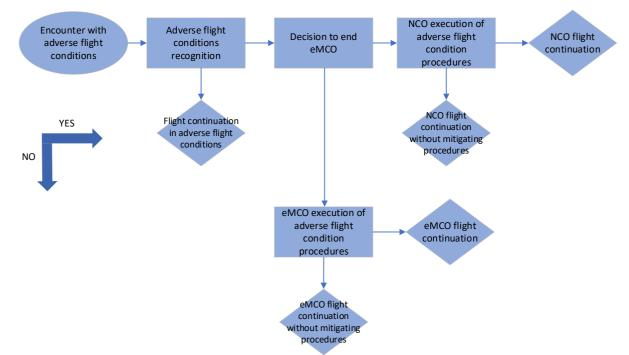


Execution of turbulence encounter procedures

	NCO			eMCO	
PF	PM	Aircraft	PF	PR	Aircraft
		system			system
Execute	Cross check	Support	Execute		Support
turbulence	execution of	execution of	turbulence		execution of
encounter	turbulence	turbulence	encounter		turbulence
procedures	encounter	encounter	procedures		encounter
	procedures	procedure			procedures

5.4.10 Encounter with adverse flight conditions

Adverse flight conditions may include weather, icing, volcanic ash. In many cases, regions with adverse weather conditions may have been identified during flight planning or during the flight, resulting in adjustment of the flight path (see scenario hazardous weather). Nevertheless, weather can be dynamic and it is still possible that a flight unexpectedly encounters hazardous weather conditions. Some adverse weather conditions may be difficult to detect, and once detected, the severity of the conditions may not be easy to assess. On-board aircraft systems are expected to support the pilot in the detection of adverse weather conditions. When a significant or non-obvious decision is required, it is expected that the eMCO segment will be aborted.



Adverse flight conditions recognition

	NCO			eMCO	
PF	PM	Aircraft	PF	PR	Aircraft
		system			system
Recognise	Recognise	Support	Recognise		Support
adverse flight	adverse flight	recognition of	adverse flight		recognition of
conditions	conditions	adverse flight	conditions		adverse flight
		conditions			conditions

Decision to end eMCO

NCO			eMCO			
PF	PM	Aircraft system	PF	PR	Aircraft system	
Not applicable	Not applicable	Not applicable	Alert PR		Support PR alert	
			Perform flight duties	Wait until end of sleep inertia		

Brief current aircraft and flight status to PR	Become aware of current aircraft and flight status	Support status briefing
Brief location dependent abnormal procedures to PR		Support briefing of location dependent abnormal procedures
Agree with PR on distribution of tasks	Agree with PF on distribution of tasks	•

NCO execution of adverse flight condition procedures

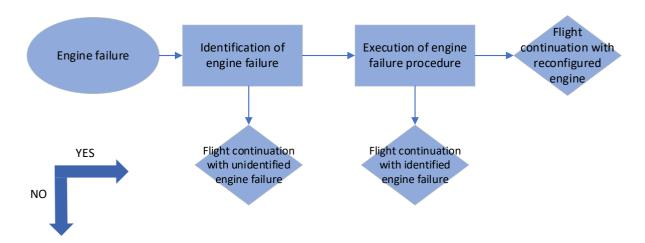
	NCO			eMCO	
PF	PM	Aircraft system	PF	PR	Aircraft system
Stabilise the aircraft			Not applicable	Not applicable	Not applicable
Manage flight trajectory	Execute adverse flight condition procedures	Support execution of adverse flight condition procedures			
Cross check adverse flight condition procedures					

eMCO execution of adverse flight condition procedures

	NCO			eMCO	
PF	PM	Aircraft system	PF	PR	Aircraft system
Not applicable	Not applicable	Not applicable	Stabilise the aircraft		
			Manage flight trajectory		
			Execute adverse flight condition procedures		Support execution of adverse flight condition procedures

5.4.11 Engine failure

An engine failure may be associated with a variety of primary cues (engine alerts, engine parameter values) and secondary symptoms (noise, vibration, fire or smoke). The pilot must identify that an engine has failed, and then needs to identify which of the engines has failed. The aircraft systems are assumed to support the pilot decision making process by proper indications. After identification of the failed engine, the appropriate procedure, depending on the type of failure, must be executed. It is expected that the aircraft systems support the execution of the procedure by prompting the steps and providing hand guidance. In any case an engine failure will result in abortion of the eMCO segment and will almost always require the flight to descend to a lower flight level.



Identification of engine failure

	NCO			eMCO	
PF	РМ	Aircraft system	PF	PR	Aircraft system
Detect engine	Detect engine	Detect engine	Detect engine		Detect engine
failure and alert	failure and alert	failure and alert	failure		failure and alert
PM	PF	flight crew			flight crew

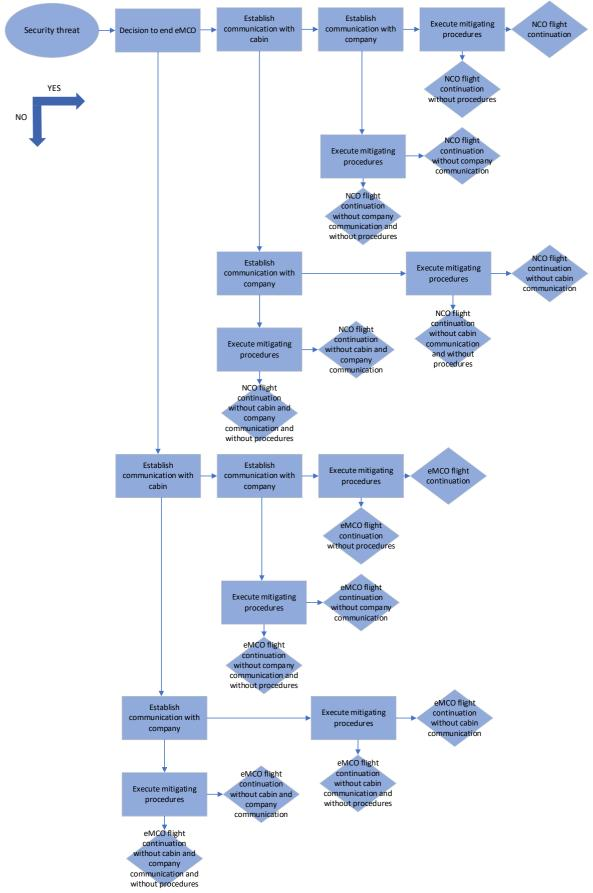
Execution of engine failure procedure

	NCO			eMCO	
PF	PM	Aircraft system	PF	PR	Aircraft system
Manage flight trajectory	Cross check flight trajectory		Manage flight trajectory		Support flight trajectory management
Cross check execution of engine failure procedure	Execute engine failure procedures	Support execution of engine failure procedure	Execute engine failure procedure		Support execution of engine failure procedure
Descent to lower altitude	Cross check descent to lower altitude	Support descent to lower altitude	Descent to lower altitude		Support descent to lower altitude
			Alert PR		Support PR alert

Pe	rform flight duties	Wait until end of sleep inertia	
ai	ief current ircraft and ht status to PR	Become aware of current aircraft and flight status	Support status briefing
d	ief location ependent abnormal ocedures to PR		Support briefing of location dependent abnormal procedures
	ree with PR distribution of tasks	Agree with PF on distribution of tasks	

5.4.12 Security threat (bomb on board, hijack, unruly passenger)

A flight may encounter security threats such as (message of) a bomb on-board, hijack and unruly passengers. These situations are very unpredictable, and therefore flight crew procedures are limited. The most frequent security threat is an unruly passenger. It is expected that unruly passengers are handled by the cabin crew and flight crew only be informed. Nevertheless, a situation with an unruly passenger may deteriorate to such an extent that the flight crew must be involved. In any case, as security threat that involved the flight crew requires abortion of the eMCO segment.



Decision to end eMCO						
NCO			eMCO			
PF	PM	Aircraft system	PF	PR	Aircraft system	
Not applicable	Not applicable	Not applicable	Alert PR		Support PR alert	
			Perform flight duties	Wait until end of sleep inertia		
			Brief current aircraft and flight status to PR	Become aware of current aircraft and flight status	Support status briefing	
			Brief location dependent abnormal procedures to PR		Support briefing of location dependent abnormal procedures	
			Agree with PR on distribution of tasks	Agree with PF on distribution of tasks	•	

Establish communication with cabin

	NCO			eMCO	
PF	РМ	Aircraft system	PF	PR	Aircraft system
Fly the aircraft	Establish communication with cabin	Support establishment of communication with cabin	Fly the aircraft. Establish communication with cabin		Support establishment of communication with cabin
Cross check noting of information provided / given to/from cabin	Note information provided / given to/from cabin	Support noting of information provided / given to/from cabin	Note information provided / given to/from cabin		Support noting of information provided / given to/from cabin

Establish communication with company

	NCO			eMCO	
PF	PM	Aircraft	PF	PR	Aircraft
		system			system

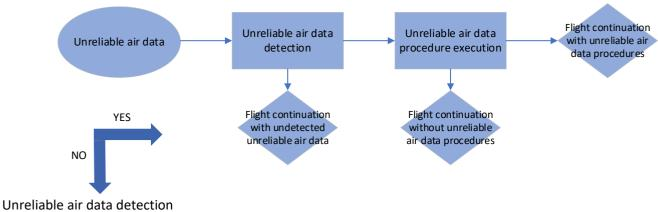
Cross check establishment of communicating with company Fly the aircraft	Establish communication with company Communication	Support establishment of communication with company	Establish communication with company Fly the aircaft	Support establishment of communication with company
,	with company Note instructions or guidance received from company	Support noting of instructions or guidance received from company	Note instructions or guidance received from company	Support noting of instructions or guidance received from company

Execute mitigating procedures

	NCO			eMCO	
PF	РМ	Aircraft system	PF	PR	Aircraft system
Manage flight trajectory	Execute mitigating procedures	Support procedure execution	Manage flight trajectory		
Cross check execution of mitigating procedures			Execute mitigating procedures		Support procedure execution

5.4.13 Unreliable air data

Air probe failure or obstruction can result in erroneous speed or altitude indications. If the aircraft is equipped with other independent sources to measure speed and altitude (e.g. inertial data), unreliable air data can be detected by the aircraft systems. Unreliable air data can be detected by the flight crew as abnormal (fluctuations of) airspeed and altitude or abnormal combination of basis flight parameters (in particular speed, pitch attitude, thrust and climb rate). In case the aircraft does not provide automatic reconfiguration, the pilot must stabilise the flight path by maintaining the correct attitude and thrust setting.



	NCO			eMCO	
PF	РМ	Aircraft	PF	PR	Aircraft
		system			system
Detect	Detect	Support	Detect		Support
unreliable air	unreliable air	detection of	unreliable air		detection of
data and inform	data and inform	unreliable air	data		unreliable air
PM	PF	data			data

Unreliable air data procedure execution

	NCO			eMCO	
PF	РМ	Aircraft system	PF	PR	Aircraft system
Manage flight trajectory	Execute mitigating procedures	Support procedure execution	Manage flight trajectory		
Cross check execution of mitigating procedures			Execute mitigating procedures		Support procedure execution

Bibliography

McGuire, J.C., Zich, J.A., Goins, R.T., Erickson, J.B., Dwyer, J.P., Cody, W.J., Rouse, W.B. 1991. An Exploration of Function Analysis and Function Allocation in the Commercial Flight Domain. NASA CR 4374, National Aeronautics and Space Administration, Langley Research Center, Hampton, VA



European Union Aviation Safety Agency

Konrad-Adenauer-Ufer 3 50668 Cologne Germany

Mail EASA.research@easa.europa.eu Web www.easa.europa.eu

An Agency of the European Union

